

Presentation Material prex for the Nine Months Ended September 30, 2024

OPTEX GROUP CO., LTD. November 7, 2024

(Tokyo Stock Exchange Prime Market: #6914)

<Disclaimer>

The forward-looking statements, including OPTEX CO., LTD.'s operating results, strategies, and business plans, contained in these materials are based on judgments and assumptions posited on information available at the time of the presentation. There is a possibility actual operating results will differ materially from the projections described herein as a result of uncertainties contained within these judgments and assumptions, and changes in the Company's management of its businesses or changes in domestic and overseas business conditions in the future.

1. Q3 FY2024 Overview of Financial Results

2. FY2024 Consolidated Earnings Forecasts

3. Topics



Key Points of Q3 FY2024 Financial Results

SS Business : Sensing Solution Business

IA Business : Industrial Automation Business

MVL: Machine Vision Lighting

IPC : Industrial PC MECT : Mechatronics

Net sales were +14% year on year due to the steadily performances of main businesses and the positive effect of exchange rates.

-SS Business: In security sensors, sales of solutions to critical facilities in Japan and abroad were strong. In social and environment, vehicle detection sensors achieved brisk sales in Japan and in the United States.

-IA Business: In FA-related products, sales were weak due to continued inventory adjustments in Europe and to a slowdown in capital investment demand in China. In MVL-related products, while EV-related products remained firm, growth of products for semiconductors and electronic components slowed. In MECT-related products, secondary battery manufacturing equipment was delivered as planned.

With cost increases more than offset by an increase in gross profit, operating income was +36% year on year.

The cost of sales ratio rose 1.0 percentage point due chiefly to a hike in the sales share of MECT-related products in the IA Business, with a relatively high cost ratio. Meanwhile, the ratio of SG&A expenses fell 2.8 percentage points, mainly following sales growth in mainstay businesses.



Summary of Q3 FY2024 Consolidated Financial Result

Operating Results (Unit: million yen)		Q3(1-9) FY2023 Results	Q3(1-9) FY2024 Results	Change	Percent Change
Net sales		41,036	46,952	+5,916	+14.4%
Operating income (Operating income Ratio)		4,019 (9.8%)	5,457 (11.6%)	+1,438	+35.8%
Ordinary income		4,453	5,427	+974	+21.9%
Profit attributable to owners of parent		3,400	3,917	+517	+15.2%
Net income per share (yen)		95 .73	110 .08		
Exchange rate	1USD	138.11	151. 29		
(Unit: Yen)	1EUR	149.62	164. 40		



Comparison of Q3 FY2024 Consolidated Financial Result between Segments

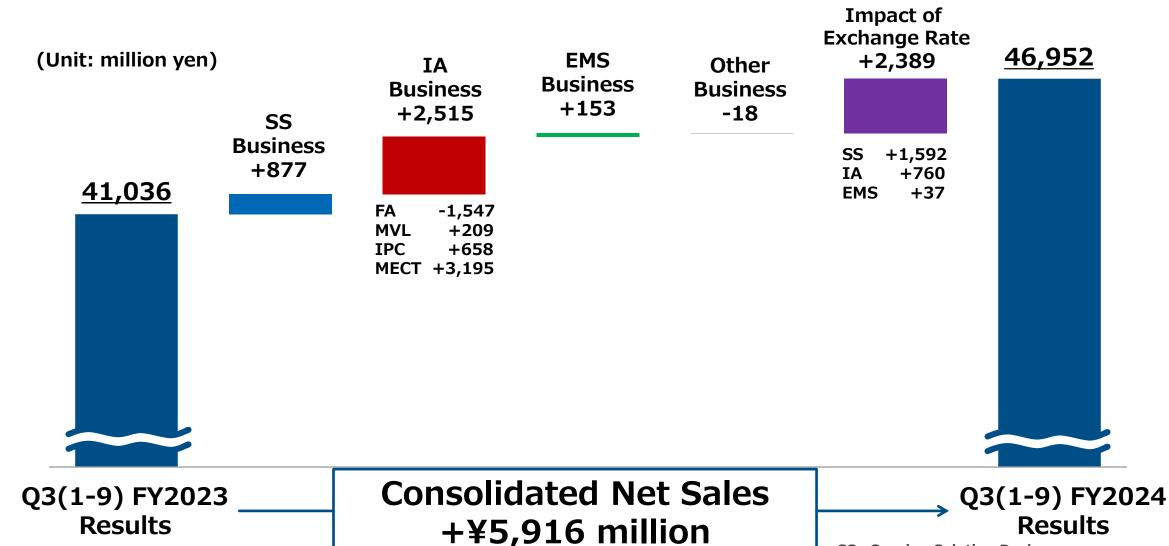
	Q3(1-9) FY2023 Results		Q3(1-9) FY2024 Results			
(Unit:million yen)	Net sales	Operating income (Operating income Ratio)	Net sales	Percent Change	Operating income (Operating income Ratio)	Percent Change
SS Business (SS: Sensing Solution)	18,405	2,182 (11.9%)	20,873	+13.4%	3,229 (15.5%)	+48.0%
IA Business (IA: Industrial Automation)	21,642	1,987 (9.2%)	24,918	+15.1%	2,588 (10.4%)	+30.2%
EMS Business	558	272	748	+33.9%	-199	-

^{*} Net sales by segment represents the figure excluding sales from inter-segment transactions.

^{*} Operating income by segment represents the figure including operating income from inter-segment transactions.



Factors of change in Net Sales (Year- on-year)



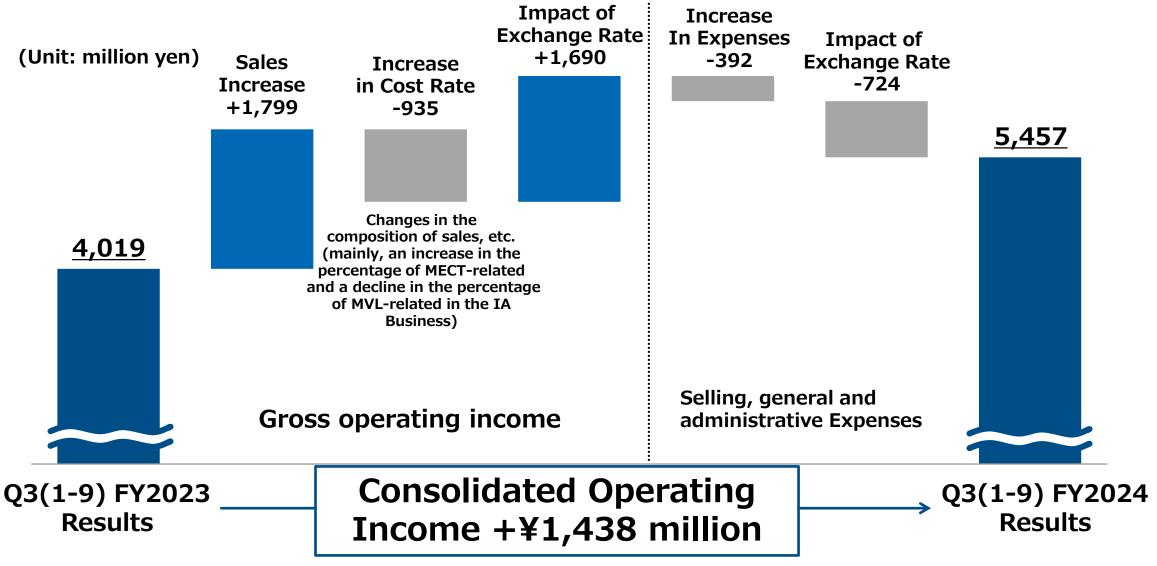


SS: Sensing Solution Business
IA: Industrial Automation Business

MVL: Machine Vision Lighting

IPC: Industrial PC MECT: Mechatronics

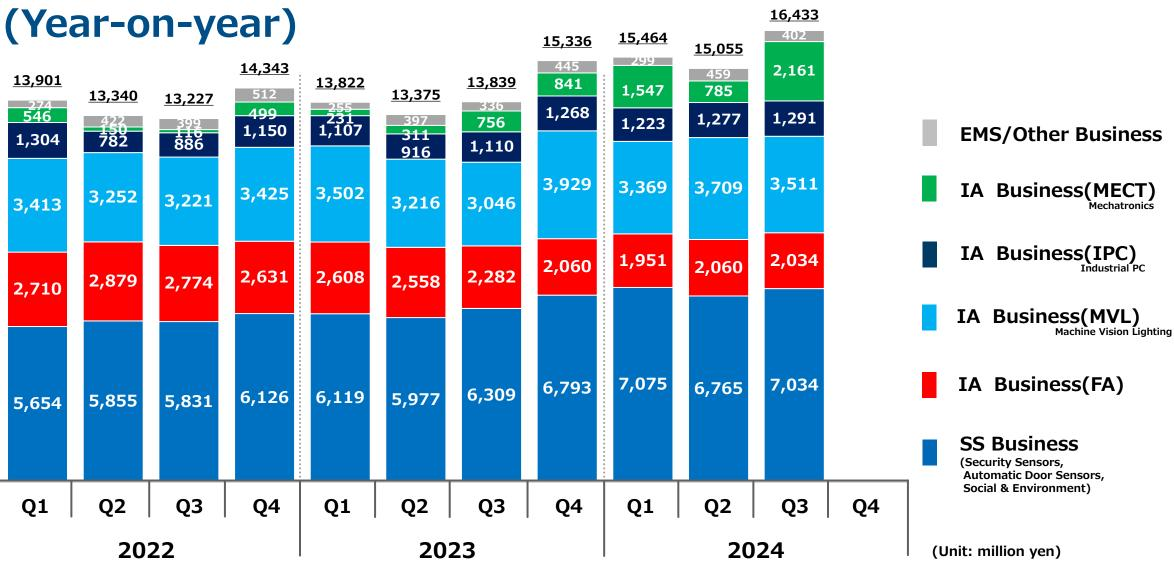
Factors of change in Operating Income (Year- on-year)





MVL : Machine Vision Lighting MECT : Mechatronics

Quarterly performance - Consolidated Net Sales





Business by Segment - ss Business(Security Sensors)



Region	Q3(1-9) FY2024 Overview
Japan	Sales of solutions for large-scale critical facilities were strong.Sales to security companies were sluggish.
AMERICAs	- Sales of laser scan sensor for data centers were strong.
EMEA	 Sales of solutions for large-scale critical facilities increased as a result of implementation of the direct marketing strategy. Sales of camera sensors remained steady.
Asia and Oceania	 Solid sales of outdoor alarm sensors and solutions for critical facilities were attained in Taiwan, Thailand and India.



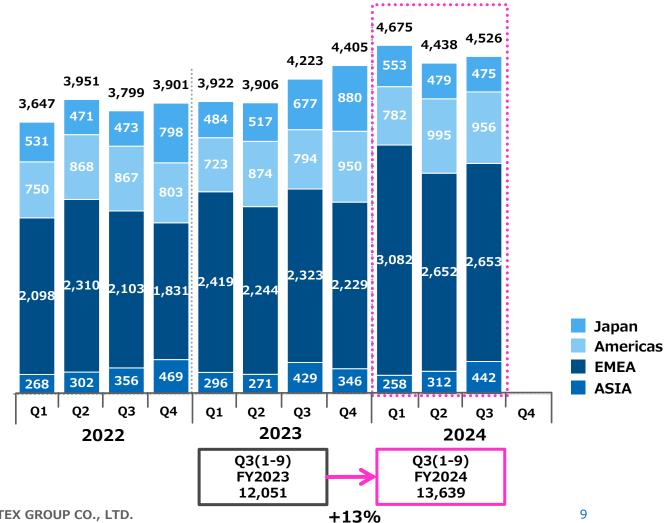




Camera sensors

Quarterly Sales by Region(Unit: million yen)

The figures for FY2022 and FY2023 reflect reclassification arising from segment changes implemented in the SS Business.





Business by Segment - ss Business(Automatic Door Sensors)



Region	Q3(1-9) FY2024 Overview
Japan	Sales of automatic door sensors remained at the year-ago level.Sales of people counting systems were strong.
AMERICAs	- Sales of both automatic door sensors and industrial door sensors remained firm.
EMEA	- Sales for major automatic door manufacturers remained at the year-ago level.



Automatic door sensors



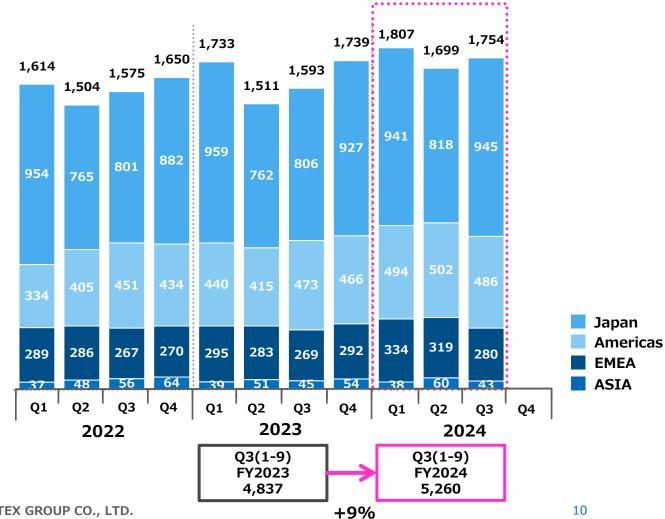


Industrial door sensors

Push plate

Quarterly Sales by Region(Unit: million yen)

The figures for FY2022 and FY2023 reflect reclassification arising from segment changes implemented in the SS Business.





Business by Segment - SS Business (Social & Environment)



Region	Q3(1-9) FY2024 Overview
Japan	 Sales of vehicle detection sensors were buoyant for parking lot. Sales were strong for the management service of water quality measurements.
AMERICAs	 Sales of vehicle detection sensors remained steady given use for opening and closing of parking lot gates.



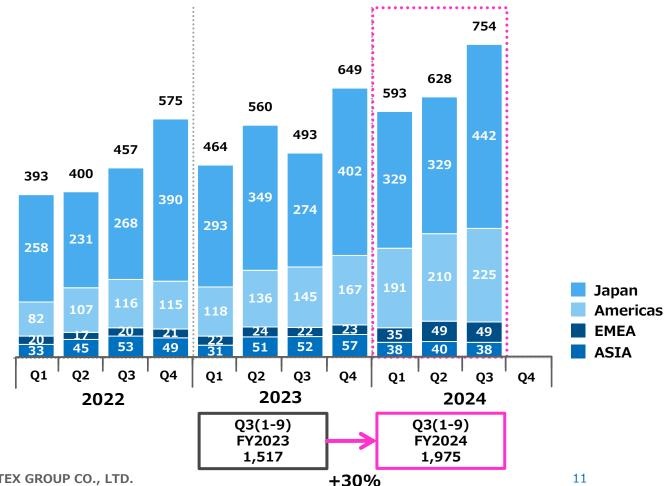
Vehicle detection sensors



Water quality measurements

Quarterly Sales by Region(Unit: million yen)

The figures for FY2022 and FY2023 reflect reclassification arising from segment changes implemented in the SS Business.





Business by Segment - IA Business(FA)



Region	Q3(1-9) FY2024 Overview
Japan	- Sales for semiconductors and other electronic parts remained solid.
EMEA	 Sales of general-purpose and displacement sensors remained stagnant with main customers continuing to undertake inventory adjustments in response to the impact of restrained capital investment.
Asia and Oceania	 Sales of displacement sensors were sluggish due to the impact of weak demand for capital investment in China.

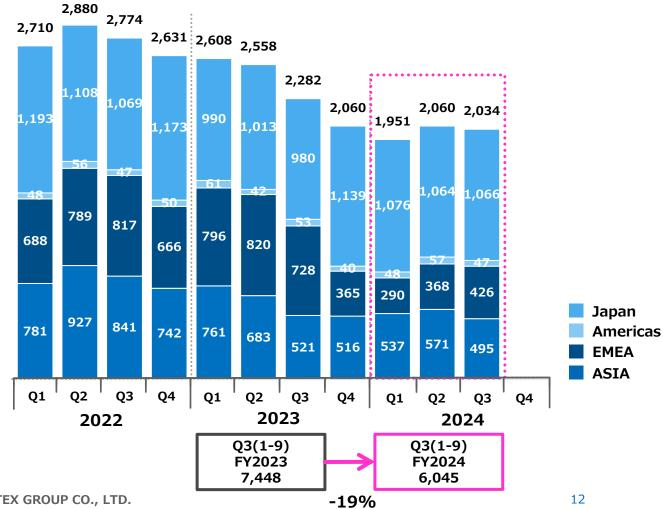


Displacement sensors



IO-Link master

Quarterly Sales by Region(Unit: million yen)





Business by Segment - IA Business(MVL) Machine Vision Lighting

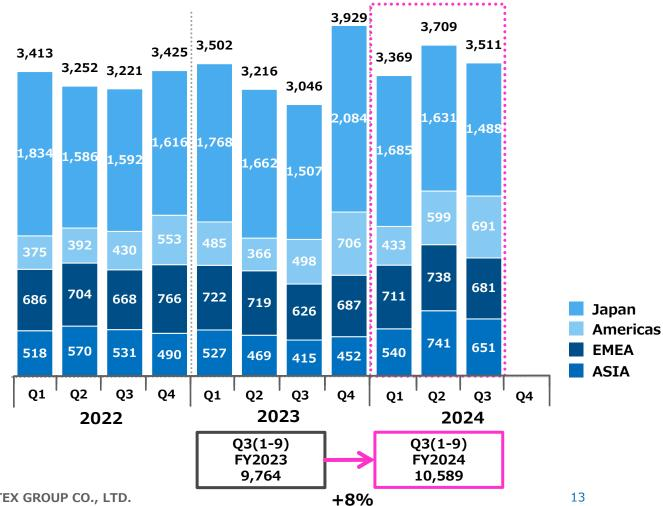


Region	Q3(1-9) FY2024 Overview
Japan	 Sales for the EV-related industry were solid, but sales for semiconductors and other electronic parts remained weak.
AMERICAs	 Sales increased due to solid sales of products for the logistics industry and the positive effect of exchange rates, more than offsetting sluggish sales of products for semiconductors and electronic products.
EMEA	 Sales increased due to the performance of the French subsidiary becoming increasingly solid, as well as the positive effect of exchange rates, offsetting sluggish sales of products for semiconductors and electronic products.
Asia and Oceania	- Sales of new products for semiconductors remained firm in Asia.



LED lighting systems for image processing







Business by Segment - IA Business(IPC)



Region	Q3(1-9) FY2024 Overview
Japan	- Sales of products centering on semiconductor manufacturing equipment were brisk.

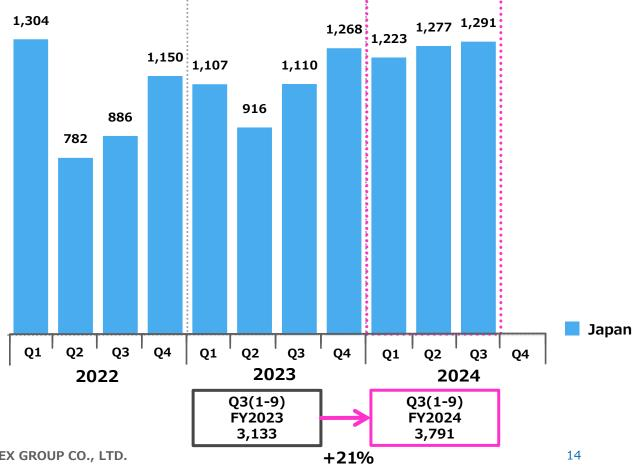
Quarterly Sales by Region(Unit: million yen)



Industrial PCs



Tracking Cameras





Business by Segment - IA Business(MECT)Mechatronics



Region	Q3(1-9) FY2024 Overview
Japan	- Deliveries of secondary battery manufacturing equipment made good progress.

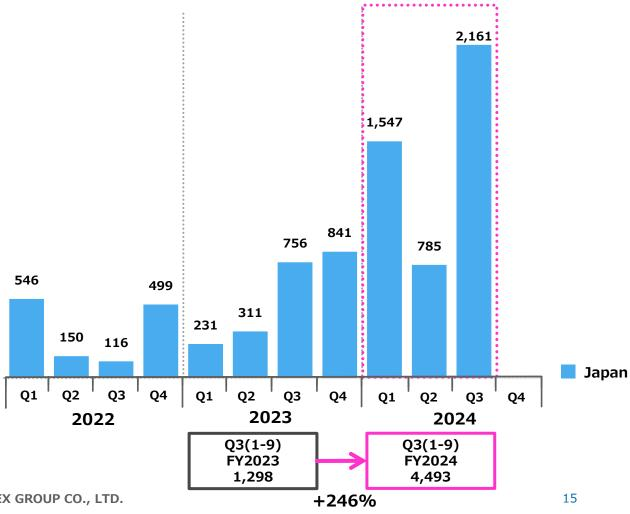
Quarterly Sales by Region(Unit: million yen)



Manufacturing equipment of secondary batteries for electric vehicles and hybrid vehicles



Image processing inspection systems





1. Q3 FY2024 Overview of Financial Results

2. FY2024 Consolidated Earnings Forecasts

3. Topics



FY2024 Consolidated Earnings Forecasts

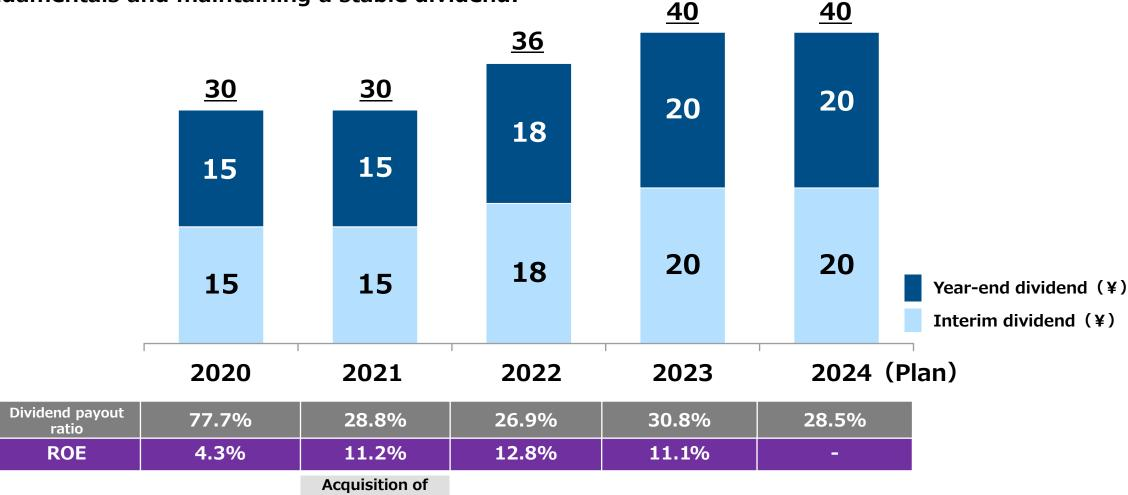
Full-year forecasts remain unchanged from the initial plan.

(Unit: million yen)		FY2023 Results	FY2024 Forecast	YoY
Net sales		56,372	61,000	+8.2%
Operating income (Operating income Ratio)		5,899 (10.5%)	6,600 (10.8%)	+11.9%
Ordinary income		6,258 6,600		+5.5%
Profit attributable to owners of parent		4,608	5,000	+8.5%
Net income per share (yen)		129. 73	140. 51	
Exchange rate (Unit: Yen)	1USD	140.56	140.00	
	1EUR	152.00	150. 00	



Shareholder Return

Implement shareholder returns with an eye to achieving a dividend payout ratio of approximately 30% while simultaneously taking into account the balance between reinforcing the management fundamentals and maintaining a stable dividend.





treasury shares

^{1.0} billion yen $_{\odot}$ 2024 OPTEX GROUP CO., LTD. 630,000 shares

- 1. Q3 FY2024 Overview of Financial Results
- 2. FY2024 Consolidated Earnings Forecasts
- 3. Topics



Topics

IA Business FA-related

Release of Contactless Thermometer Compatible With IO-Link

Industry First Equipped with a ring laser pointer to facilitate positioning at the time of measurement




Support for measurement of sharp, high-speed changes in temperature

High precision measurement that meets stringent requirements

IO-Link

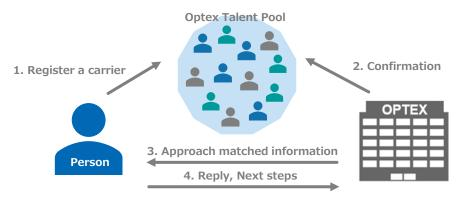
Advancing DX in manufacturing operations such as predictive maintenance and shortening of duration for maintenance work



SS Business(Optex Co., Ltd.)

Introduced an Original Mid-career Recruitment Program

Strengthening ties with retired personnel, those who declined informal job offers and those seeking outsourcing contracts to make active use of them for mid-career recruitments and outsourcing



- Registering those wishing to be registered on a dedicated personnel information database
- Providing job offers to them if there is any job opening or project that meets their conditions
- Offering information regularly to the registrants



Reducing mismatches and securing competent personnel



https://www.optexgroup.co.jp/en/

Company Overview



Company Overview

Company Name OPTEX GROUP CO., LTD.

Location Shiga Otsu, Japan

Established May 25, 1979

Capital 2,798 million JPY

Sales 56,372 million JPY

Operating Profit 5,899 million JPY

Fiscal Year-End December

Stock Code Tokyo Stock Exchange

Prime Market 6914

Consolidated Number of Employees

2,136 *Excluding temporary employees

The OPTEX Group is an integrated manufacturer of sensors.

To see things what eyes cannot see, that is our business!

Meaning of the company name



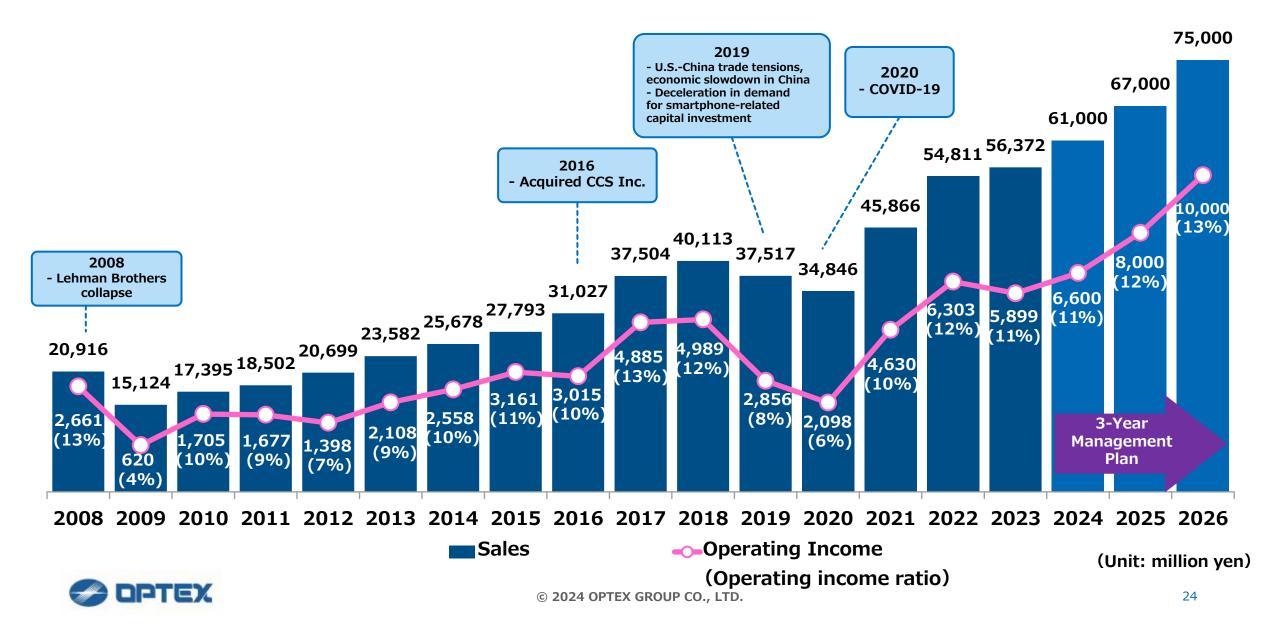
OPtical TEchnology

X (a Greek letter) as the symbol of the unknown and the future

Values: Results for the fiscal year ended December 31, 2023



Trends in Consolidated Performance



Company Overview _ History

- 1979 Established OPTEX CO., LTD.
- 1980 Developed the world's first Automatic Door Sensors with far-infrared
- 1985 Founded a subsidiary in California, U.S.A.
- 1991 Made the company's stock public.
- **1996 Developed Outdoor Crime Prevention Sensors**
- **2001** Listed on the second section of the Tokyo Stock Exchange
- 2002 Established OPTEX FA CO., LTD. as photoelectric sensor division.
- 2003 Listed on the First Section of the Tokyo Stock Exchange
- 2005 Established a factory in China
- 2016 Acquired 63.5% shares of CCS Inc.
- 2017 Acquired 100% ownership of OPTEX FA
 Transitioned to a new organizational structure
 with OPTEX GROUP CO., LTD. as holding company
- **2020** Acquired Sanritz Automation Co., Ltd.
- 2021 Acquired MITSUTEC CO., LTD.



Founding members







Outdoor security Sensor (1996)



Factory automation sensor developed by Optex FA



China: Home Plant (Dongguan City, Guangzhou)



LED lighting systems for image inspection



Holding Company Structure

Holding Company OPTEX GROUP CO., LTD

(Tokyo Stock Exchange Prime Market: #6914)

OPTEX CO., LTD.



Sales & Development of Sensors for security, automatic doors, etc.

SS Business

OPTEX FA CO., LTD.



Sales & Development of Sensors for Factory Automation

CCS Inc.



Sales, Development & Production of LED Lighting for Image Inspection Sanritz Automation Co., Ltd.

SANRITZ

Development, manufacturing and sales of industrial computers MITSUTEC CO., LTD.



Development/manufacturing of automation systems and image processing inspection systems, etc.

IA Business

OPTEX MFG Co., Ltd.



Manufacture of the Group's products/ equipment electronics manufacturing service

Three Ace Co., Ltd.



Development of various systems, applications, and digital contents

© 2024 OPTEX GROUP CO., LTD.

O'PAL OPTEX CO.,LTD.



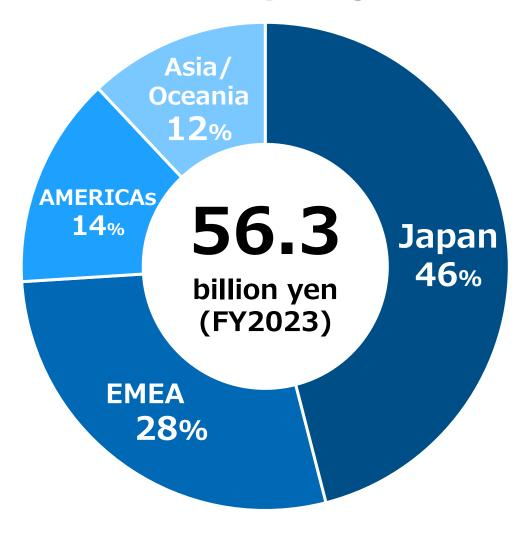
Management of outdoor activities and environmental learning programs



Company Overview _ DataSales by Product Category

EMS/Others 2% IA (MECT) 4% IA (IPC) Industrial PC 8% SS Security Sensors **56.3** IA 29% (MVL) billion yen 24% (FY2023) SS Automatic **Door Sensors** IA **12**% (FA) Environment **17**%

Sales by Region





EMEA: Europe, the Middle East, Africa 27
AMERICAs: North, Central and South America

Company Overview _ Global Market Share

Global niche No.1

Security sensors

40%Outdoor Intrusion Detector



Sensor for large-scale critical facilities



Camera sensor

Automatic door sensors

30%Automatic door sensor



Infrared sensor



Industrial door sensors



Push plate

Machine vision lighting

30% LED inspection lighting



LED lighting systems for image inspection



SS Business – Security sensors-related




Largest market share in the world for outdoor intrusion detectors



[Security company]



Police alerted in Europe and the United States





Learge-scale critical facilities

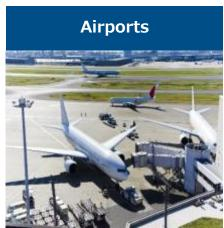


Outdoor sensors in interaction with monitoring cameras

[Security office] Video monitoring







SS Business – Automatic door sensors-related



Domestic market share: Over 50% Overseas market share: Over 20%

1980 Developed the world's first far-infrared automatic door sensor





The world's first Automatic Door Sensor

Contribution to CO2 reductions is achieved through the reduction of energy loss in air conditioning.





SS Business - Social and Environment-related



Vehicle Detection Sensors

Comfort is created in parking lots and traffic infrastructure through vehicle detection sensors with low environmental loads.

[Management of parking vehicles] Eliminate the need of coil burial work.

Loop coil



The ground needs to be dug to bury coils.
Coils are not reusable.

Vehicle detection sensor installable on the pole



Construction and maintenance can be undertaken easily.
Sensors can be installed on other poles and reused easily.

[Gate operation]

Automatic gate operation applications for residences, business sites and others



Requiring no burying work to facilitate installation and maintenance





Water Quality Measurements

Efficiency in water quality inspections and preventive measures is improved through the automation of a range of processes including water quality measurement and data management.











Gateway









IA Business – FA(Factory Automation)-related



Provision of sensors for factory automation which help automate factory production processes and save labor

Displacement sensors






Products for the semiconductor and electric and electronic parts industries



Measurement of smartphone frame height




Measurement of substrate tilt/warp

Image sensors





Products for the three-item industries (food, pharmaceutical and cosmetic items)



Inspection of use-by dates printed on packages

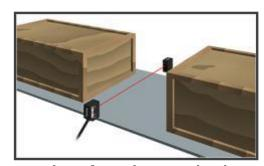


Inspection of use-by dates printed on milk cartons © 2024 OPTEX GROUP CO., LTD.

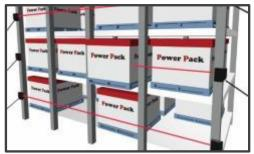
Photoelectric sensors



Products for the logistics industry



Detection of passing wooden boxes



Detecting boxes protruding from shelves in automatic warehouses

IA Business – MVL(Machine Vision Lighting)-related




CCS produces lighting for image inspection using LED since 1993.

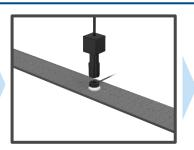
Lighting for image inspections*

When producing something at a plant, each stage of work requires an "inspection" process.

Photos or images of the inspection targets are taken and processed using lighting (and power supplies), lenses, and cameras, and the items are judged to be "good" or "defective".










Letter/shape imaging (Small chip parts; about 1mm)

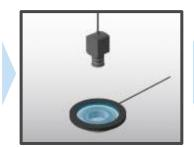






Imperfection imaging (surface of can)







Engraved letter imaging (bearing)



IA Business – IPC(Industrial PC)-related



Provision of products that are highly reliable in terms of environmental durability, noise insulation, and other factors.

Our competitive edge is that we highlight long-term technical support services based on a wealth of expertise on the development of hardware and software

Embedded Boards

Provision of computer platforms for equipment used for semiconductor manufacturing, medical services and communications





Production and Infrastructure System

Provision of systems that solve issues related to production frontlines and social infrastructure





Advanced Measurement/ Control Systems

Provision of advanced system products, such as robots, for measurement and control operations







IA Business - MECT(Mechatronics)-related



Automation Systems

Boasting advanced mechatronics technology

- √ High-speed/high-precision filling technology
- ✓ High-speed material handling technology, etc.
- → High quality meeting exacting standards





Since its foundation, MITSUTEC has been manufactured automation systems such as secondary battery manufacturing lines.

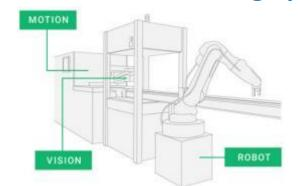
Image Processing Inspection Systems

"Motion technology" to move things

X

"Vision technology" to see things

→ Providing optimum solutions





MITSUTEC builds an image processing inspection system that offers solutions to customer issues by combining cameras, LED lightings and measuring instruments, etc.



ESG's Efforts _ We are proactively addressing ESG issues to enhance our corporate value. See our ESG report <u>here</u>.









Initiatives to tackle environmental issues

[Support for the TCFD Recommendations] The Company established a long-term goal of "Reducing CO2 emissions by no less than 30% by 2030 compared to the level of FY2019," and has been pursuing measures according to the TCFD framework with a focus on the climate change response project.

[Contribution to the Reduction of CO2] **Emissions through Products and Solutions and** promote environmentally friendly products and solutions.

Automatic door sensors



Improve air conditioning efficiency by preventing the unnecessary opening and closing of doors.



Feedback control that automatically adjusts brightness helps achieve energy conservation.







Social

Initiatives for social issues

Aiming to become the No. 1 self-realization company, the Company supports the growth of its employees, cultivates human resources to help them demonstrate their abilities, and improves the work environment.





OPTEX CO., LTD. and OPTEX FA CO., LTD. are recognized as companies committed to good health and productivity management and are certified as Health and Productivity Management Organizations in recognition of their efforts to increase health awareness, improve lifestyles and strengthen mental health measures.





Governance

Corporate governance initiatives

Four of the Directors and members of the Audit & Supervisory Committee, who account for onehalf of the total (8), are Independent Outside Directors.

Experts (certified public accountants and lawyers) are appointed.

*The number of the Directors and members of the Audit & Supervisory Committee is as of March 27, 2024.



Improving strategy quality by making decisions through active discussions held by the board of directors to further improve our corporate value.



https://www.optexgroup.co.jp/en/