Note: This document has been translated from a part of the Japanese original for reference purposes only. In the event of any discrepancy between this translated document and the Japanese original, the original shall prevail.

Ticker symbol 8830 June 5, 2024 (Start date of measures for providing information in electronic format: May 29, 2024) **Sumitomo Realty & Development Co., Ltd.** 2-4-1 Nishi-Shinjuku, Shinjuku-ku, Tokyo Kojun Nishima, Representative Director and President

To Our Shareholders:

NOTICE OF CONVOCATION OF THE 91ST ORDINARY GENERAL MEETING OF SHAREHOLDERS

You are hereby notified that the 91st Ordinary General Meeting of Shareholders of Sumitomo Realty & Development Co., Ltd. (the "Company") will be held as stated below.

In the event that you are unable to attend, you can exercise your voting rights with either of the methods below. You are requested to review the attached Reference Documents for General Meeting of Shareholders and exercise your voting rights.

[Exercising Voting Rights via Mail]

Please indicate your approval or disapproval on the enclosed Form for the Exercise of Voting Rights and return it to the Company by 5:40 p.m. on Wednesday, June 26, 2024.

[Exercising Voting Rights via the Internet, etc.]

Please enter your approval or disapproval on the voting rights exercise website designated by the Company (https://www.web54.net) (in Japanese) by 5:40 p.m. on Wednesday, June 26, 2024.

Particulars

- 1. Date and Time: 10:00 a.m. on Thursday, June 27, 2024
- 2. Place: Shinjuku Sumitomo Hall (Entrance B1F), Shinjuku Sumitomo Building,
 - 2-6-1 Nishi-Shinjuku, Shinjuku-ku, Tokyo

3. Purpose of the Meeting:

Matters to be reported:

- 1. Business Report, Consolidated Financial Statements and Audit Reports for Consolidated Financial Statements for the 91st fiscal year (from April 1, 2023 to March 31, 2024) by the Independent Auditor and the Board of Corporate Auditors
- 2. Financial Statements for the 91st fiscal year (from April 1, 2023 to March 31, 2024)

Matters to be resolved:

- Agenda 1. Appropriation of Retained Earnings
- Agenda 2. Election of One Director
- Agenda 3. Election of One Substitute Corporate Auditor

For the convocation of the Meeting, the Company has taken measures to provide information constituting the content of Reference Documents for General Meeting of Shareholders (items for provision in electronic format) electronically and has posted them on the Company website and on the website of the Tokyo Stock Exchange (TSE).

Company Website with Posted Materials for General Meetings of Shareholders

https://english.sumitomo-rd.co.jp/ir/shareholders_info/shareholders_meeting

(In order to check the relevant content, access the above website, select "Notice of Convocation of the 91st Ordinary General Meeting of Shareholders" and "Items Omitted from Paper-Based Documents to be Delivered for Notice of Convocation of the 91st Ordinary General Meeting of Shareholders.")

Tokyo Stock Exchange Website (Listed Company Search)

https://www2.jpx.co.jp/tseHpFront/JJK020030Action.do

(In order to check the relevant documents, access the Tokyo Stock Exchange website listed above, input "Sumitomo Realty & Development Co., Ltd." in the "Issue name (company name)" field or "8830" in the "Code" field, click "Search," then click "Basic information" and "Documents for public inspection/PR information," then "Notice of General Shareholders Meeting/Informational Materials for a General Shareholders Meeting.")

If attending the meeting, you are kindly requested to submit the enclosed Form for the Exercise of Voting Rights to a receptionist.

In the event of any modifications to the items for provision in electronic format, a notice of the revisions and the details of the items before and after the revisions will be posted on the Company website and the Tokyo Stock Exchange website.

Among items for which the measures for providing information in electronic format will be taken, the following items are posted on the Company website in accordance with laws and regulations and Article 16, paragraph 2 of the Company's Articles of Incorporation, and are omitted in the paper-based documents to be delivered to shareholders ("paper-based documents to be delivered"). These paper-based documents to be delivered constitute part of the documents audited by the Corporate Auditors and the Independent Auditor for preparing their Audit Reports.

- 1. "Overview of the Corporate Group, Status of Assets and Profit and Loss, Principal Business Locations, Major Lenders and Borrowing Amounts," "Matters regarding Share Option of the Company, etc.," "Matters regarding Independent Auditor," "Basic Policy on Persons Who Control the Determination of Financial and Business Policies of the Company," and "Systems for Ensuring Appropriateness of Business Operations and its Operational Status of the Company" in the Business Report
- 2. "Consolidated statement of changes in net assets" and "Notes to consolidated financial statements" in the Consolidated Financial Statements (in Japanese only)
- 3. "Non-consolidated balance sheets," "Non-consolidated statements of income," "Non-consolidated statements of changes in net assets," and "Notes to non-consolidated financial statements" in the Financial Statements (in Japanese only)

To Institutional Investors

You may use the Electronic Voting System Platform for institutional investors operated by ICJ, Inc. as a method of exercising voting rights.

REFERENCE DOCUMENTS FOR GENERAL MEETING OF SHAREHOLDERS

Agenda and References

Agenda 1. Appropriation of Retained Earnings

As described on the next page, the Company's basic policy of profit distribution is to ensure prioritization of investment in leasing office assets in order to enhance the long-term revenue base and to strive for "sustainable dividend increase" in line with profit growth. Recently, the improvement trend in our leasing business is evident, putting us on the clear path to surpassing 300 billion yen in ordinary profit in the next medium-term management plan. Therefore, we have decided to accelerate the pace of the annual dividend increase from 7 yen to 10 yen per share. We will achieve 100 yen per share two years earlier than the target set forth last year — "doubling the dividend within 7 years to 100 yen per share."

In line with this, given the good performance and the record-high profit for the 11th consecutive year, we would like to propose the annual dividend for the fiscal year under review to be 60 yen per share (with an interim dividend of 29 yen and a year-end dividend of 31 yen).

For the next fiscal year ending in March 2025, we plan to increase the annual dividend by 10 yen to 70 yen per share (with an interim dividend of 35 yen and a year-end dividend of 35 yen).

				(Y	en per share)
	Previous fiscal year	Fiscal year under review	Year-on- year change	Next fiscal year (forecast)	Year-on- year change
Interim	24	29	+5	35	+6
Year-end	28	31	+3	35	+4
Annual	52	60	+8	70	+10

Matters concerning year-end dividends

Type of dividends

Cash

Matters concerning allocation of dividends to shareholders and the aggregate amount Dividends of 31 yen per share of common stock of the Company

The aggregate amount: 14,692,082,247 yen

The effective date of the appropriation of retained earnings June 28, 2024

Basic Policy on Dividends

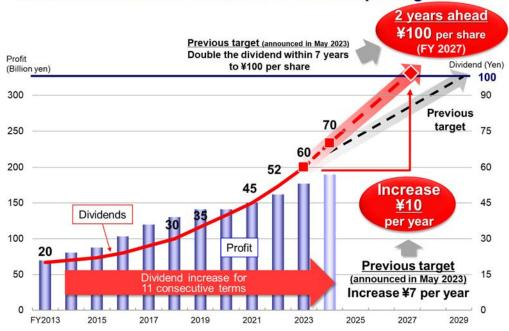
Doubling the dividend two years ahead of the previous schedule

The Company's basic policy of profit distribution is to ensure prioritization of investment in leasing office assets in order to enhance the long-term earnings base and to strive for "sustainable dividend increase" in line with profit growth.

We position stable income from building leasing at the core of our revenue and do not rely on gains from selling assets, which are susceptible to market fluctuations. As described in "Proactive Revision of 'Management Strategy for Sustainable Growth'" released on May 9 of this year, the recovery and improvement trends in our leasing business are evident, putting us on the clear path to surpassing 300 billion yen in ordinary profit in the next medium-term management plan. In light of this situation, we intend to further boost shareholder returns and accelerate the pace of sustainable dividend increase from 7 yen to 10 yen per share, achieving 100 yen per share two years earlier than the target set forth last year — "doubling the dividend within 7 years to 100 yen per share."

(The dividend for the fiscal year ended March 31, 2024 will be 60 yen, with an annual increase of 10 yen thereafter, reaching 100 yen for the fiscal year ending March 31, 2028.)

Even after surpassing 300 billion yen, we will continue to pursue appropriate and strong shareholder returns, taking into account our profit growth.



Sustainable dividend increases in line with profit growth

Agenda 2. Election of One Director

Outside Director Yozo Izuhara will retire upon the conclusion of this meeting, and the Company proposes the election of one director to fill this vacancy.

The candidate for director is as follows.

Name (Date of birth)	Career summar	Number of the Company's shares held			
	Apr. 1984	Joined Ministry of Construction			
	Aug. 2013	Assistant Vice-Minister (in charge of Road Bureau),			
		Minister's Secretariat, Ministry of Land,			
		Infrastructure, Transport and Tourism			
	Apr. 2014	Assistant Vice-Minister (in charge of City Bureau),			
		Minister's Secretariat, Ministry of Land,			
		Infrastructure, Transport and Tourism			
	July 2017	Director General, Land and Construction Industry			
		Bureau, Ministry of Land, Infrastructure, Transport and Tourism	600		
	July 2018	Director General, Secretariat for Promotion of			
		Regional Revitalization, Cabinet Office			
Hakaru Tamura	July 2019	Retired from Ministry of Land, Infrastructure,			
(August 4, 1960)		Transport and Tourism			
	July 2020	Adviser (part-time) of the Company (present)			
New election	(Significant con	current positions outside the Company)			
Outside	-				
Independent	Reasons for nomination as a candidate for outside director and expected roles				
Male	Mr. Hakaru Tam	Mr. Hakaru Tamura has served as Director General of the Land and Construction Industry Bureau			
	of the Ministry	of Land, Infrastructure, Transport and Tourism, and as Director	r General of		
	Secretariat for P	romotion of Regional Revitalization of the Cabinet Office. Alt	though he has no		
	-	eing directly involved in corporate management, he has extensi	-		
	relating to administrative and organizational management as well as a wealth of knowledge and				
		wide discernment regarding real estate and construction administration. In addition, as a part-time			
	advisor of the Company, he has provided pertinent advice regarding compliance matters related to				
	the construction industry. The Company deems him to be suitable as an outside director, and				
	therefore proposes his election.				
	The Company expects Mr. Hakaru Tamura to provide insight and discernment regarding the				
		ustry, and through decision-making of the Board of Directors,	-		
	-	he Group's management and advice aiming at improving corpo	orate value over the		
	medium- to long	g-term from an independent standpoint.			

Notes: 1. Mr. Hakaru Tamura is a candidate for outside director.

2. There is no special conflict of interest between the candidate and the Company.

3. The Company has registered Mr. Hakaru Tamura as an independent officer with Tokyo Stock Exchange, Inc.

4. If Mr. Hakaru Tamura's election is approved, the Company will enter into a limited liability agreement with him in accordance with laws and regulations and the articles of incorporation. Under the agreement, his liability is limited to the minimum limit stipulated by laws and regulations.

5. The Company has concluded a director and officer liability insurance policy with an insurance company, whereby insured persons will be compensated for any legal damages and litigation costs incurred under the policy. If Mr. Hakaru Tamura's election is approved, he will be included as an insured person under the insurance policy. In addition, we plan to renew the policy upon the next renewal with the same terms and conditions.

(Reference) Members of Directors, Corporate Auditors (after approval and adoption of this agenda)

	Name	Position in the Company	Attributes	Gender
Reelection	Kenichi Onodera	Director - Chairman of the Board		Male
Reelection	Kojun Nishima	Representative Director - President		Male
Reelection	Masato Kobayashi	Representative Director - Deputy President		Male
Reelection	Yoshiyuki Odai	Representative Director - Deputy President		Male
Reelection	Hiroshi Kato	Director - Senior Managing Executive Officer		Male
Reelection	Hisatoshi Katayama	Director - Senior Managing Executive Officer		Male
Reelection	Nobumasa Kemori	Outside Director	Outside Independent	Male
Reelection	Chiyono Terada	Outside Director	Outside Independent	Female
New election	Hakaru Tamura	Outside Director	Outside Independent	Male
Reelection	Yoshifumi Nakamura	Full-time Corporate Auditor		Male
Reelection	Toshikazu Tanaka	Full-time Corporate Auditor		Male
Reelection	Takashi Sakai	Outside Corporate Auditor	Outside Independent	Male
Reelection	Naoko Hasegawa	Outside Corporate Auditor	Outside Independent	Female

If Agenda 2 is approved as originally p	proposed, the members of directors and	corporate auditors will be as follows.

Independent: Independent officer registered with the Tokyo Stock Exchange

(Reference) Policies for Appointment of Officers

· Basic Policy

Regarding nomination of candidates for directors and corporate auditors, and the appointment of executive officers, persons with a wealth of experience, high-level insight and sophisticated expertise who will contribute to the Company's sustainable growth and medium- to long-term enhancement of corporate value are narrowed down to candidates through multiple meetings of the Executive Committee. The final decision is then made by the Board of Directors based on thorough deliberation, reflecting independent and objective opinions of independent outside directors and outside corporate auditors. Independent outside directors and outside corporate auditors have sufficient opportunities to know relevant information such as the background, insights and achievements of internal directors, executive officers and internal corporate auditors at several occasions including meetings of the Committee of Outside Directors and Auditors, briefings for outside directors, and meetings of the Board of Corporate Auditors.

• <u>Compliance with the Independence Criteria of Outside Directors and Outside Corporate Auditors and</u> <u>Reasons for Appointment Thereof</u>

Regarding appointment of outside directors and outside corporate auditors, the Company has adopted the requirements for outside directors and outside corporate auditors prescribed in the Companies Act and the independence criteria set by the Tokyo Stock Exchange.

Name	Independence	Supplementary Explanation of the Relationship	Reasons of Appointment
Nobumasa Kemori	O	Mr. Kemori served as Director, Chairman of the Company's business partner Sumitomo Metal Mining Co., Ltd. until June 2017. However, since the transaction amount between said company and the Company in the most recent fiscal year was small, accounting for less than 1% of sales for both companies, the Company deems there is no impact on independence.	and overseas business as a manager. The
Chiyono Terada	0	Ms. Terada served as President and CEO of the Company's business partner Art Moving Company Co., Ltd. until December 2019. However, since the transaction amount between said company and the Company in the most recent fiscal year was small, accounting for less than 1% of sales for both companies, the Company deems there is no impact on independence.	had served as its President and Chairperson, etc., and she has extensive knowledge and wide discernment as a manager. The Company deems her to be suitable as an outside director.
Hakaru Tamura	ο	Mr. Tamura has provided advice to the Company regarding compliance matters related to the construction industry from an independent standpoint as a part-time advisor, and the Company deems him to be suitable as an independent officer.	Mr. Tamura has served as Director General of the Land and Construction Industry Bureau of the Ministry of Land, Infrastructure, Transport and Tourism, and as Director General of Secretariat for Promotion of Regional Revitalization of the Cabinet Office, and he has extensive experience relating to administrative and organizational management as well as a wealth of knowledge and wide discernment regarding real estate and construction administration. In addition, as a part-time advisor of the Company, he has provided pertinent advice regarding compliance matters related to the construction industry, and the Company deems him to be suitable as an outside director.

Name	Independence	Supplementary Explanation of the Relationship	Reasons of Appointment
Takashi Sakai	O	Mr. Sakai served as Representative Director, Executive Vice-President of the Company's business partner Osaka Gas Co., Ltd. until March 2013. However, since the transaction amount between said company and the Company in the most recent fiscal year was small, accounting for less than 1% of sales for both companies, the Company deems there is no impact on independence.	Mr. Sakai has served as Executive Vice- President of Osaka Gas Co., Ltd. and President of Honshu-Shikoku Bridge Expressway Company Limited, and he has extensive knowledge and wide discernment as a manager. The Company deems him to be suitable as an outside corporate auditor.
Naoko Hasegawa	O	Ms. Hasegawa worked for the Company's subsidiary Sumitomo Fudosan Fitness Co., Ltd. (currently Sumitomo Fudosan Esforta Co., Ltd.) from April 1987 to October 2002. However, since more than 20 years have passed since she resigned from said company and she has not been involved in execution of business of said company after her resignation, the Company deems there is no impact on independence.	Ms. Hasegawa has served as Executive Officer and Chief Business Ethics Officer of The Prudential Life Insurance Company, Ltd. and she has extensive experience and wide discernment in corporate management and corporate ethics. The Company deems her to be suitable as an outside corporate auditor.

Name	Organizational management	Leasing	Sales	Construction	Brokerage	Redevelop- ment	Planning and finance	Compliance
Kenichi Onodera	0	0	0	0	0	0	0	0
Kojun Nishima	0	0	0	0	0	0	0	0
Masato Kobayashi	0		0		0			
Yoshiyuki Odai	0						0	0
Hiroshi Kato	0			0				
Hisatoshi Katayama	0					0		
Nobumasa Kemori	0							0
Chiyono Terada	0							0
Hakaru Tamura	0			0	0			0

• Skill Matrix (Abilities Expected of Each Director)

Agenda 3. Election of One Substitute Corporate Auditor

The Company requests approval for the election of one substitute corporate auditor, to provide for the case where the number of incumbent auditors becomes less than the number stipulated in laws and regulations, which require majority is comprised of outside corporate auditors. The board of corporate auditors has consented to this agenda. Candidate for substitute corporate auditor:

Name (Date of birth)	Career summary, position in the Company, and significant concurrent positions outside the Company		Number of the Company's shares held	
	Dec. 1975	Passed the Certified Public Tax Accountant		
		Examination		
	Apr. 1976	Registered with the Tokyo Certified Public Tax		
		Accountants' Association	0	
Setsuya Nakamura		Established the Setsuya Nakamura Certified Public		
(April 29, 1944)		Tax Accounting Office, Representative (present)		
	Apr. 2011	Registered as a political funding auditor		
Outside	Reasons for nomination as candidate for substitute outside corporate auditor			
Independent	Mr. Setsuya Nakamura has expertise, rich experience and wide discernment as a certified tax			
	accountant. The Company deems him to be suitable as a substitute outside corporate auditor, and			
	therefore proposes his election. Note that though he does not have direct experience in corporate			
	management, the Company deems that he will be able to appropriately fulfill his duties if he			
	assumes office as	s an outside corporate auditor due to the reasons listed above.		

Notes: 1. Mr. Setsuya Nakamura is a candidate for substitute outside corporate auditor.

2. There is no special conflict of interest between the candidate and the Company.

3. If this agenda is approved and Mr. Setsuya Nakamura assumes office as an outside corporate auditor, the Company will register him as an independent officer with Tokyo Stock Exchange, Inc.

4. If this agenda is approved and Mr. Setsuya Nakamura assumes office as an outside corporate auditor, the Company will enter into a limited liability agreement with him in accordance with laws and regulations and the articles of incorporation. Under the agreement, his liability is limited to the minimum limit stipulated by laws and regulations.

5. The Company has concluded a director and officer liability insurance policy with an insurance company, whereby insured persons will be compensated for any legal damages and litigation costs incurred under the policy. If this agenda is approved and Mr. Setsuya Nakamura assumes office as an outside corporate auditor, he will be included as an insured person under the insurance policy.

(Reference) Status of the Company's Corporate Governance

* The content presented in this section assumes the approval of Agenda 2.

Basic Views of Corporate Governance

The Company is a comprehensive real estate enterprise of the Sumitomo Group which has a history of 430 years and inherits Sumitomo's business philosophy of "Placing prime importance on integrity" and "Under no circumstances, shall it pursue easy gains." The Company's slogan, "Integrity and Innovation" expresses its corporate stance to all stakeholders including its employees, customers, business partners, creditors and shareholders. This includes the pride as a developer which values "Integrity" above all, and creates new corporate value with a pioneering spirit, without pursuing easy gains under any circumstances.

Under this slogan, we have set forth our fundamental mission as to "Create even better social assets for the next generation," and our basic management policy aims to contribute to addressing various social issues such as the environment, while maximizing corporate value through each business.

This fundamental mission also includes a reminder "Do not rest on seniors' laurels and make the best efforts for a better company for the next generation." At this point in time, we believe that the management of the Company should continue to be carried out by people mainly from within the Company who have inherited the strong will to sow the seeds of growth for the sake of the next generation. In doing so, we believe that employees will be able to maintain a high level of motivation to eventually participate in management.

In consideration of this basic stance, we are working to further strengthen and enhance corporate governance so as to contribute to the enhancement of the Company's corporate value over the medium- to long-term, by working on collaboration and dialogue with all stakeholders including shareholders, improving the efficiency of decision-making, appropriate supervision of execution, and proper disclosure of information.

Corporate Governance System

Reasons for Adopting an Organizational Structure of a Company with Corporate Auditors

Under the Companies Act of Japan, companies may adopt one of the following three forms of organizational structure: (i) a company with corporate auditors, in which the Board of Directors assumes executive responsibility, while corporate auditors are in charge of the monitoring of management; (ii) a company with a nominating committee, etc., wherein the Board of Directors is tasked with the management monitoring function and the Board of Executive Officers assumes executive responsibility; and (iii) a company with an audit and supervisory committee, in which the management monitoring function of corporate auditors is incorporated into the functions of the Board of Directors. In this way, companies may select the optimum governance structure that best suits their circumstances.

As stated in the Basic Views above, in order for the Company to continue growing, we believe that people from within the Company who are deeply familiar with the significance of continuing to invest, always looking resolutely forward even in difficult times, should be the core members of management and execution, and the motivation of juniors, who will acquire experience in the real estate business and eventually join the management team, should be maintained; hence we have a structure as a company with corporate auditors, where the Board of Directors bears responsibility for execution, and corporate auditors take on the management supervision function.

Six directors, mainly from within the Company, who are deeply familiar with the business content, are in charge of management and execution, while three outside directors and four corporate auditors for a total of seven persons, which accounts for over half of the 13 attendees of the Board of Directors meeting, are responsible for the management supervision function. In order to fully demonstrate the supervisory function, we have built a system to accurately grasp the management condition and issues and to cooperate with each other as follows.

Role and Structure of the Board of Directors

The Board of Directors promotes the sustainable growth of the Company and the enhancement of corporate value over the medium- to long-term, improves profitability and business efficiency, and prevents fraud before it occurs. In order to do so, it is responsible for deliberating and deciding important matters for the Company such as basic management policy and management strategy, as well as supervising the execution of duties by each director and executive officer.

The maximum number of directors in the Board stipulated in the Articles of Incorporation is 12. The Board of Directors is comprised of six directors from within the Company who are in charge of business execution as they are deeply familiar with the significance of always looking resolutely forward and continuing to invest for sustainable growth, and three outside directors with experience as a chairman, a president or other management executives, who have superior character and insight and understand the Company's management principles.

Executive Officer System

Due to the limited number of directors, we have introduced an executive officer system comparable with directors so that we can appoint officers necessary for business expansion, and we have appointed 15 executive officers who do not concurrently serve as directors. Compensation for executive officers who are non-concurrent directors is not an employee salary, but is to be paid from the total compensation for directors, which is clearly based on the Company's performance set at 1% of consolidated ordinary profit for the previous fiscal year, because they are considered to be comparable with directors.

Role and Structure of the Board of Corporate Auditors

Corporate auditors are responsible to supervise whether directors are performing their duties properly by using the powerful authority endorsed by law.

The Board of Corporate Auditors consists of four corporate auditors, half of whom are the two outside corporate auditors.

Cooperation among Internal Audit Department, Independent Auditor, and Corporate Auditors

We have established the Internal Audit Department to check the business execution status of each Department of the Group and the operational status of internal controls, to prevent fraud and errors, and to make proposals for operational improvement. The Internal Audit Department reports the results of its internal audits to, and exchanges views as appropriate with, corporate auditors and the independent auditor in an effort to forge closer collaboration between the three parties and increase the quality and efficiency of individual audits.

Initiatives to Strengthen Corporate Governance

Steps Taken to Strengthen Corporate Governance

June 2002	Appointed two outside corporate auditors, making half of the four corporate auditors outside members
April 2004	Reformed the management system, reducing the number of directors from 23 to 12
June 2004	Introduced a fully performance-based compensation system for officers
	Abolished the retirement benefit system for officers and the bonus system for officers
June 2015	Appointed two outside directors
	Established a Committee of Outside Directors and Auditors and began holding briefings for
	outside directors on a regular basis, to strengthen the supervision function of outside directors
	and outside corporate auditors
April 2020	Introduced an executive officer system
June 2020	Appointed one female officer (outside corporate auditor)
June 2023	Increased the number of outside directors to three
	Appointed one female director

Roles of Outside Directors and Outside Corporate Auditors

As part of its initiatives to strengthen corporate governance, the Company appointed two outside corporate auditors in 2002 and two outside directors in 2015. The number of outside directors has been increased to three including one female, in 2023.

Corporate auditor is a system that has taken root in Japan for a long time. Corporate auditors use the strong investigative power granted by the law to audit whether the directors are conducting their duties appropriately. Although full-time corporate auditors from within the Company are familiar with the Company's internal affairs and have excellent information-gathering skills, they might become somewhat lenient, albeit unconsciously, when it comes to auditing their colleagues. Therefore, the Company ensures that at least half of the corporate auditors are outside members to add an objective perspective and thereby ensure the effectiveness of audits.

Likewise, it is undeniable that the Board of Directors may become narrow-minded if it consists only of people from within the Company, and it is possible that the Board may find itself left behind by the changes in the world. Therefore, the Company has appointed outside directors who have excellent character and insight, who understand its management philosophy, and who have experience as a chairman, a president or other management executives, in order to have them advise the management team and monitor the officers by utilizing their wide range of knowledge and insight based on their experience in corporate management.

Efforts to Strengthen the Supervision Function

The Company has three outside directors and four corporate auditors for a total of seven persons, which accounts for over half of the 13 attendees of the Board of Directors meeting, responsible for the management supervision function. In order to ensure that outside directors and outside corporate auditors can fully perform their roles, in the fiscal year under review the Company (i) held eight briefings for outside directors in which they were briefed on the agendas for the Board of Directors meetings, the content of discussions at the Executive Committee, and other issues; and (ii) convened 13 meetings of the Board of Corporate Auditors wherein they received reports from the independent auditor and the Internal Audit Department and conducted interviews about the operating situation with the heads of each department.

In addition, (iii) we have established a Committee of Outside Directors and Auditors, comprised only of outside directors and outside corporate auditors. The Committee of Outside Directors and Auditors directly hears from each officer about the execution status of the duties of which he or she is in charge and the issues they are aware of, as well as giving appropriate advice. In the event of a whistleblowing report on officers, outside corporate auditors. Through these initiatives, we believe that the Company's corporate governance has achieved a certain level of quality.

Initiatives for Promoting Diversity

For some time, we have been actively promoting diversity based on the recognition that the presence of diverse perspectives and values reflecting a variety of experiences, skills and attributes within the Company is an advantage that ensures the sustainable growth of the Company.

For more than 20 years, we have been actively hiring people with diverse careers at other companies as individuals who can be immediately effective in the Company. Today, mid-career hires with work experience at other companies account for 90% of our employees at Sumitomo Realty & Development, and are the source of the Company's growth. In addition, for increasing employees' motivation, we believe that equal opportunity in promotion to managerial positions is the most important factor, so we promote employees based solely on their enthusiasm, ability and achievements, regardless of gender or whether they were hired as new graduates or as mid-career workers. As a result, mid-career hires account for more than 60% of managerial personnel, thus ensuring diversity in the managerial positions.

We are also actively working on the promotion of female participation and career advancement. Firstly, we have announced a numerical target for the ratio of female employees newly hired in sales and engineering positions that support our front line operations (25% in sales and 13% in engineering positions) in order to increase the number of female employees to be promoted in future by increasing the ratio of women in our workforce. Secondly, we are also working to support women's career development. For example, in 2022, we implemented reforms to apply personnel systems centered on job evaluation-based pay to all employees, and created a system that enables employees with medium- to long-term gaps in their career owing to life events such as childbirth and raising children to immediately assume positions of responsibility with no disadvantage after returning to work. We are also actively working on the appointment of female officers, and appointed one female executive officer in April 2024, bringing the number of female officers to three.

We believe that diversity in managerial positions should be ensured naturally as a result of fair employment policies, systems and appointments, such as those described above. We believe that setting a numerical target for diversity in managerial positions may distort equal opportunity in the appointment of managers and lower the morale of employees as a whole, and therefore we will not set such a numerical target.

(Reference) Proactive Revision of "Management Strategy for Sustainable Growth" (announced on May 9, 2024)

In May last year, Sumitomo Realty & Development Co., Ltd. announced the "Basic Management Strategy and Medium- to Long-term Outlook for Sustainable Growth" in response to the recovery from the COVID-19 pandemic and the normalization of the economy. A year has passed, and amidst significant changes in the business environment, including social and economic conditions, our mainstay businesses have steadily recovered and improved. The financial results for fiscal 2023 have met our initial targets, and we now expect to surpass 300 billion yen in ordinary profit in the next medium-term management plan.

As such, the foundation for advancing our business has been solidifying and shifting from a defensive to an offensive stance. In addition, one of the largest development projects in Japan, which will be a key project for our future sustainable growth, has made significant progress through the approval by the Tokyo Metropolitan Government. We have also managed to acquire a large-scale mixed-use development site in the heart of Mumbai, India, which is a significant preparatory step for further growth and development in the future. We will continue to actively invest in such specific projects that contribute to our growth, viewing 300 billion yen in ordinary profit in the next medium-term management plan as a checkpoint, and will strive to expand our business with the aim of reaching an even higher milestone of 400 billion yen in ordinary profit.

Incorporating these elements, we have proactively revised our management strategy as follows.

- 1. Mainstay businesses on the path to recovery with expectation for achieving an ordinary profit of 300 billion yen in the next Tenth Management Plan ending in fiscal 2027
 - (1) Office building leasing business

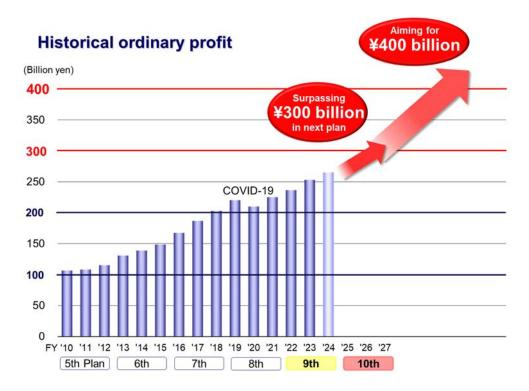
For existing buildings, the trend of returning to office had already begun during the COVID-19 pandemic in 2022, with contracts starting to exceed cancellations. This trend has been growing stronger in 2023 and 2024. Furthermore, with price pass-through due to increased operating costs starting to be accepted, the realization of substantial rent increases is also becoming more realistic under ongoing inflation.

Moreover, with the full contribution of newly completed buildings during the Ninth Management Plan, such as "Sumitomo Fudosan Tokyo Mita Garden Tower," "Sumitomo Fudosan Nakano Ekimae Building," and "Sumitomo Fudosan Shinjuku Minamiguchi Building," we expect an increase in revenue and profit in the office building leasing business. These have given us the prospects for growth in the office building leasing business in the Tenth Management Plan and beyond. In addition, businesses that were directly impacted by the COVID-19 pandemic, such as hotel and multipurpose hall businesses, have turned to a recovery trajectory, with some properties beginning to generate revenues surpassing those before the pandemic.

(2) Condominium sales business

As a result of the increased interest in housing due to the COVID-19 pandemic, which has driven up demand, the market has adapted to the rising prices, and we have maintained strong sales.

While there are matters that require careful consideration, such as the difficulty of acquiring land, the surge in construction costs, and whether the market will continue to accept the increased prices, we believe that our unique strength lies in the flexibility to respond to market conditions, having secured land for the next six years, and having already fixed construction costs for properties scheduled to be delivered by the end of the Tenth Management Plan.



2. Proactive revision of management strategy, aimed at achieving an ordinary profit of 300 billion yen

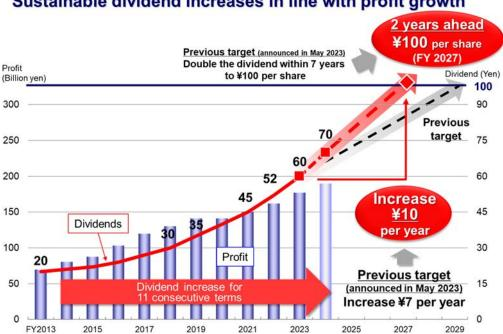
(1) Doubling the dividend two years ahead of the previous schedule

We will accelerate the pace of the annual dividend increase from 7 yen to 10 yen per share, achieving the target set forth last year of "doubling the dividend within 7 years to 100 yen per share" two years earlier.

* The dividend for fiscal 2023 will be 60 yen, with an annual increase of 10 yen thereafter, reaching 100 yen for fiscal 2027.

We position stable income from building leasing at the core of our revenue and do not rely on gains from selling assets, which are susceptible to market fluctuations. As previously stated, the recovery and improvement trends in our leasing business are evident, putting us on the clear path to surpassing 300 billion yen in ordinary profit. In light of this situation, we intend to further boost shareholder returns and accelerate the pace of sustainable dividend increase.

Even after surpassing 300 billion yen, we will continue to pursue appropriate and strong shareholder returns, taking into account our profit growth.



Sustainable dividend increases in line with profit growth

(2) Making progress in reducing strategic shareholdings, aiming to achieve the reduction target of 10% or less, three years ahead of the original schedule

We aim to achieve our target of reducing the ratio of strategic shareholdings to 10% or less three years ahead of the original schedule, by the end of fiscal 2027.

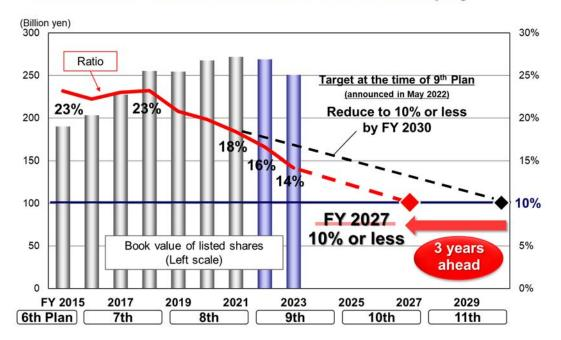
* The ratio of the book value of strategic shareholdings to shareholders' equity has been steadily decreasing: 18.4% at the end of fiscal 2021, 16.6% at the end of fiscal 2022, and 14.2% at the end of fiscal 2023.

Regarding strategic shareholdings, we will maintain those that contribute to the strengthening of "good partnerships*" and are expected to positively impact our business in the long term while we sell shares with diminished significance for holding, in a planned manner. The gains from the sale of shares, including those classified as pure investments at the end of the previous fiscal year, will be utilized to support our sustainable growth. This includes allocation for covering demolition and disposal losses that commonly occur in the property development, loss on liquidation of business efficiency, investments in digital transformation (DX) aimed at improving employee productivity, and investments in green transformation (GX) for environmental consideration.

*Good partnerships

In advancing our office building leasing and condominium sales businesses, we regard general contractors and subcontractors as partners, not as mere suppliers, in promoting business together.

We have fostered long-standing and strong relationship with general contractors and subcontractors through continuous orders, backed by strategic shareholdings. It serves as a motivation for them to confidently secure construction materials and personnel over the long term. From our standpoint, we are reaping the benefits of mitigating business risks associated with the ongoing issues of rising construction costs and prolonged project durations, enabling us to stabilize our business through steady and stable progress of projects for construction until completion.



Book value of listed shares and shareholders' equity

(3) Not renewing advance warning takeover defense measures

The Group has been pursuing sustainable and stable growth with the building leasing business at its core, by continuing development of office building over the medium to long term. In the course of our growth, we have needed to protect shareholder interests from so-called "Killing the goose that lays the golden eggs," or malicious takeover actions aimed at temporary gains by selling those assets with a short-term perspective. For this reason, we have introduced and continued with defense measures.

Last year, there was progress in reviewing the approach to corporate acquisitions at the Ministry of Economy, Trade and Industry, and the Financial Services Agency. In addition, as outlined earlier in the outlook for the Tenth Management Plan and beyond, the scale of our business and profitability directly linked to corporate value have expanded and stabilized. Consequently, we have decided not to renew the defense measures at the next update due in June 2025.

(4) Continuing active investment in human capital

For the Group's sustainable growth, the proactive engagement of our employees is essential. Therefore, we are aiming for "employee-first management" to return the fruits of growth to employees first, as well as "integrated group management."

As fair, efficient investment in human capital is key to realizing those, mass hiring of new graduates and senioritybased personnel system cannot fully address this need.

As such, we have, as a whole group, adopted year-round mid-career hiring and switched to a salary system that is similar to a role-based system, where annual salaries are determined based on the responsibilities and achievements of employees across a wide variety of jobs. We have positioned this personnel system, which centers on career hires, at the core and have actively promoted it. As a result, currently, 90% of our employees and 60% of the managerial personnel are individuals who were hired through mid-career hiring, with high motivation fostered by this system. This approach has enabled us to achieve a highly diverse workforce, regardless of gender or whether they were hired as new graduates or as midcareer workers, which is a driving force for the growth of the Group.

Going forward, in addition to this evaluation system based on ability and achievement of individual employees, we will continue to actively invest in human capital, including investments in digital transformation (DX) and education, to enhance productivity.

(5) Doubling the amount of funds for Green Financing from a total of 1 trillion yen to 2 trillion yen

As of March 31, 2024, 76 of our buildings with a total gross floor area of over 1.1 million tsubo (*1 tsubo = 3.3 square meters) acquired the "DBJ Green Building Certification," which is awarded to properties that demonstrate high environmental performance and meet significant societal demands. In the Ninth Management Plan, we established a green finance quota to raise a total of 1 trillion yen. However, due to its popularity and the rapid approach to the quota, we have doubled the financing quota to 2 trillion yen. We will continue to develop superior properties with environmental considerations and strive to maintain and enhance their performance.

3. Viewing the surpassing of 300 billion yen as a checkpoint, and aiming at reaching an even higher milestone of 400 billion yen

We leverage large-scale redevelopment projects in central Tokyo as the primary engine for our growth. We have numerous projects underway in locations such as Roppongi 5-chome, Yaesu, Tsukiji (Ginza East), Roppongi 3-chome, Ikebukuro, and Iidabashi, and plan to invest 2 trillion yen, including the amount already invested, in properties with a total gross floor area of 2 million square meters that we plan to own.

As the second growth engine, we will invest 700 billion yen, including the amount already invested, in the heart of Mumbai, India. In Mumbai, the rapid progress in the development of transportation infrastructure strongly shows us its potential for evolving into a business area comparable to central Tokyo in the future. In that area, we have started projects with a planned gross floor area of over 1.3 million square meters.

We believe that a path to achieving an ordinary profit of 400 billion yen is becoming visible through these growth and development projects with a total investment of 2.7 trillion yen for a total gross floor area of over 3.3 million square meters across Tokyo and Mumbai.

Topic 1: One of the largest urban redevelopment in Japan, "Roppongi 5-chome West Project" has been approved The urban redevelopment "Roppongi 5-chome West Project"* has been approved by the Tokyo Metropolitan Government, in March 2024. Thereby, one of Japan's largest redevelopment projects has started moving forward, with a total gross floor area of 1.08 million square meters and an overall project cost of around 800 billion yen. The project features a core office-focused tower of 66 floors above ground and a height of 327 meters with a gross floor area of 800,000 square meters, as well as approximately 1,000 residential units, hotels, and retail facilities. The synergistic effects with the surrounding developments are expected to drive the transformation of this area into a central urban core comparable to Otemachi, Marunouchi, and Yurakucho area near Tokyo Station.

* Urban redevelopment project jointly undertaken with Mori Building Co., Ltd.



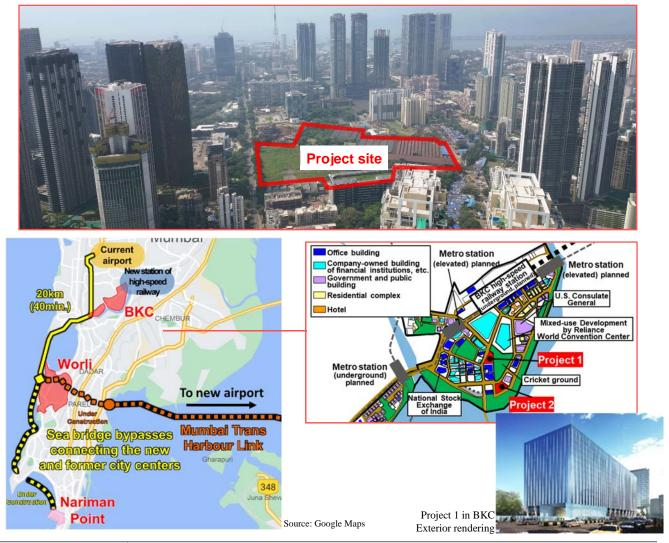
Source: Tokyo Metropolitan Government documents.

Topic 2: Acquired a large-scale mixed-use development site in the heart of Mumbai, India

In addition to two properties that we have acquired by 2022 in BKC (Bandra Kurla Complex, Mumbai, India), we acquired a large-scale mixed-use development site in Worli, the heart of Mumbai, in October 2023. In BKC, the total gross floor area of the two properties is 260,000 square meters: the first project has commenced construction, and construction for the second project is scheduled to commence within this year. In Worli, the site we acquired has a developable gross floor area of over 1 million square meters.

Consequently, rather than just acting as a leasing building owner, we have been able to build a significant foothold in establishing our position as a comprehensive developer continuously engaged in integrated mixed-use development of areas.

Given its location in the heart of the Worli, the center of Mumbai city, the project has received expressions of active support from the Maharashtra state and Mumbai city authorities, who are intensively working on the development of subways and elevated roads. In order to contribute to the development of Mumbai and India, we will work together with the state and city to advance this large-scale development into an iconic project with a total gross floor area of well over 1 million square meters.



"Indian Shinkansen" (high-speed railway)	Connecting Mumbai and Ahmedabad in about 2 hours, covering approximately 500 km distance
Mumbai Trans Harbour Link	Connecting the center of Mumbai to the new airport under construction in Navi Mumbai across the eastern shore, with a total extension of about 22 km (opened in January 2024)
Sea Bridge Bypass "Coastal Road"	A sea bridge bypass where extension work is progressing on the western coast of the peninsula to avoid traffic congestion in the city (partially opened in March 2024)
Metro Line 3	Connecting major business areas from the current airport area to Nariman Point via BKC and Worli (scheduled to open in 2024)

Topic 3: Reborn Shinjuku Sumitomo Building

Shinjuku Sumitomo Building, completed in 1974, is celebrating its 50th anniversary this year. We chose to renovate this building, the oldest within our portfolio, instead of rebuilding. A gigantic roof was installed at the foot of the building, enabling it to hold large-scale events without being affected by the weather. In addition, restaurants on the top four floors were relocated to the 1st and 2nd floors and the previous restaurant areas were transformed into office areas. The building facilities have been completely updated, and seismic resistance has been enhanced to withstand long-period ground motion earthquakes.

Over the past 50 years, the cumulative cash flow (operating income before depreciation) from the building has exceeded 400 billion yen. During that time, the Japanese economy experienced numerous transformations, through the high-interest era of the 1980s, the bursting of Japan's bubble economy, the Global Financial Crisis, and the economic boom under Abenomics policies. Although 50 years have passed since its completion, this building is still one of our flagship buildings, generating cash flows from leasing exceeding 10 billion yen annually.





Shinjuku Sumitomo Building (52 floors above / 4 below ground)

Completion: March 1974


Renovation completion: June 2020

Site area: 14,446.46 square meters

Gross floor area: 180,195.17 square meters

Sankaku Hiroba (triangular plaza): approx. 3,250 square meters

- An all-weather atrium (Ceiling height: approx. 25 meters)
- Capable of temporarily accommodating approx. 2,800 stranded commuters in the event of disaster



APPENDIX

<u>The office building leasing business in central Tokyo has generated stable profits over the long term, and</u> <u>retaining those properties is also advantageous in terms of investment efficiency.</u>

- I. Tokyo has an efficient and intricate network of public infrastructure including the railway network such as JR lines and subways, as well as roads, allowing easy access to the city center. In addition, especially in city centers where convenience is higher, there is supply of large-scale redevelopment buildings with the latest specifications, through a "scrap and build" process, where old buildings are demolished to make way for new constructions. This has made the city center unwavering and ensured its value remain steadfast.
- II. Companies from a diverse range of industries and sizes are concentrated and clustered in Tokyo; not only in finance and IT but also material and semiconductor manufacturers, as well as services such as staffing, retail, and entertainment, from major corporations to startups. Despite the economic fluctuations within individual sectors, constant regeneration brings various new demands for office space. As we manage over 200 buildings in various sizes throughout Tokyo, our leasing portfolio is ideal to accommodate such diverse needs, and has been the source of stable profits over the long term.
- III. While not ruling out the option of selling leasing assets and reinvesting the funds into further development, at present, investments in the office buildings in Tokyo stand as a business that ensures sufficient profitability without relying on gains from selling assets. For instance, Shinjuku Sumitomo Building as explained above, even after 50 years since its completion, is generating cash flows from leasing exceeding 10 billion yen annually. It is indeed a "goose that lays the golden eggs," and hastily selling it would equate to killing such goose.

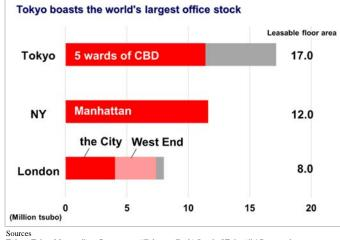
Additionally, it is simply difficult to "sell for a profit and then buy back at a lower price." As redevelopment takes place primarily in city centers with greater convenience, and since business districts are not shifting to the suburbs, the potential locations suitable for business are naturally limited. Therefore, securing opportunities to develop properties with strong business prospects is not easy.

IV. The advantages of the Tokyo office market are outlined as follows.

The Advantage of the Tokyo Office Market

- 1. Tokyo is the world's largest office market
- (1) Largest market in the world; larger than New York and London

Tokyo boasts the world's largest office stock in terms of floor area, with potential for growth in both supply and demand, making it largely different market from major cities in Europe and the United States.

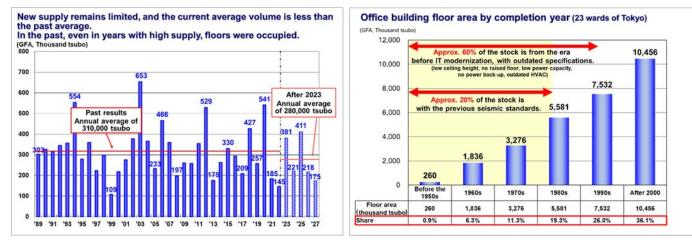


Tokyo: Tokyo Metropolitan Government "*Tokyo no Tochi* (Land of Tokyo)" *Converted at an effective rate of 60% N.Y. and London: Cushman & Wakefield "MARKETBEAT"

(2) 20% of existing stock do not meet the current seismic standards, and net annual supply increase is approx. 1% due to redevelopment through rebuilding being the primary approach

In Japan, seismic standards have been determined by law and regulations to address earthquake risks. However, 20% of the stock do not meet the current seismic standards (only satisfying the previous ones as they were completed in the early 1980s before the current standards were implemented), and require functional updates through rebuilding or redevelopment. In addition, incentives, such as permission to exceed the general regulatory limits on the floor area ratio, are offered to enhance urban disaster prevention and advance the social infrastructure. Hence, redevelopment through rebuilding is progressing in Tokyo, in prime locations of the city center.

Moreover, because rebuilding is the primary approach for redevelopment, the net supply, after deducting the floor area of buildings demolished, remains limited. Over the 20 years since 2000, there has been an increase of 18%, or about 1% per year, suggesting the balanced supply-demand dynamic from a long-term perspective.

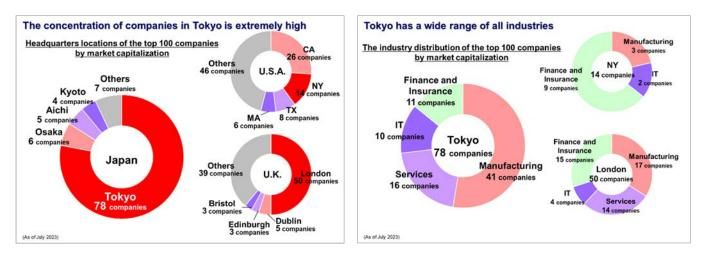


Source: Mori Building Co., Ltd. "Large office building supply trend in Tokyo's 23 core cities"

Source: Tokyo Metropolitan Government "Tokyo no Tochi (Land of Tokyo)", as of January 1, 2022

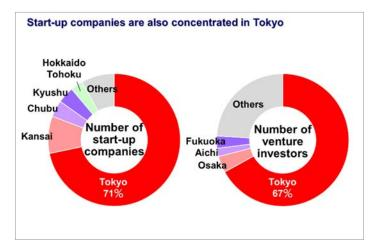
2. Structural factors of demand growth

(1) A market unparalleled in the world, where large corporations concentrate, encompassing all industries 80% of Japan's large corporations (the top 100 in terms of market capitalization) are headquartered in Tokyo, and it's typical for companies with their primary headquarters in other regions to also maintain secondary headquarters in Tokyo. In contrast, the ratio is just over 10% in New York, and 50% in London. In addition, looking at it by industry, all sectors, including manufacturing, services, IT, and finance, are represented in Tokyo. This is in substantial contrast to other countries where industry clusters are dispersed across various cities, such as finance in New York. For this reason, it has a stable structure with extensive office needs. Despite the presence of economic fluctuations within individual sectors, the floor spaces of declining industries are taken by growing industries, hence maintaining the balanced supply-demand dynamic.



(2) Concentration of start-up companies

Not only large corporations but also 70% of start-up companies and venture capital firms are concentrated in Tokyo, where human resources, capital, and Business to Business markets are readily available.

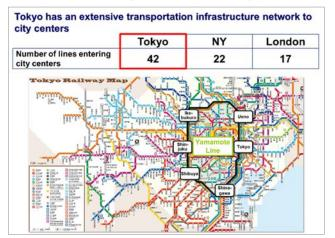


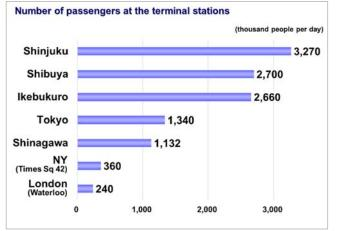
Created independently by Sumitomo Realty based on data from the startup information platform "INITIAL".
Start-up companies = 6,100 companies raising over 100 million yen, venture investors = 1,440 investor, venture capital, and finance companies

(3) Unwavering city center with extensive urban transportation infrastructure

In the heart of Tokyo, the circular Yamanote Line serves as the core transportation means, with 42 railway lines connecting to it from all directions. Using this safe and punctual railway network, commuters from various areas of the Greater Tokyo travel to city center. (More than 80% of office workers in the Greater Tokyo Area commute using public transportation.)

Thanks to this efficient transportation infrastructure, there is no substantial advantage in moving offices out of Tokyo, thus establishing it as the unwavering city center.

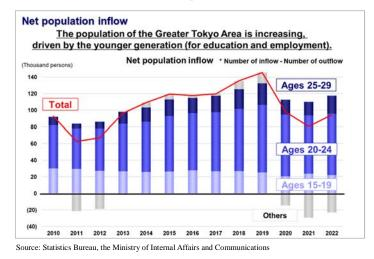




Sources: The Ministry of Land, Infrastructure, Transport and Tourism, The Metropolitan Transportation Authority (New York), and Office of Rail and Road (London), 2019.

(4) Structural and continuous population influx

The population of the Greater Tokyo Area, within commuting distance to Tokyo, has been experiencing a net inflow for a long time, driven by the younger generation around the age of 20. As universities are highly concentrated in Tokyo, a significant number of students from across Japan gather in Tokyo. A long-standing trend shows that they continue to stay in the city after graduation to become employees of companies in Tokyo. This has created a positive cycle where the concentration of universities and companies attracts people, and the concentration of people, in turn, attracts even more companies.



In addition to the above, social infrastructure such as hotels, commercial facilities, and hospitals are efficiently located in city centers of Tokyo.

- 3. The advantages of the Tokyo offices have become even more pronounced after the COVID-19 pandemic
 - (1) During the pandemic, the vacancy rate rose to 6% primarily due to cost containment, but supply and demand balanced out within six months

Before the pandemic, during the economic boom driven by Abenomics policies, even buildings with lower competitiveness were able to secure tenants, leading to an unprecedented low vacancy rate of 1%, reflecting the tight supply amid high demand.

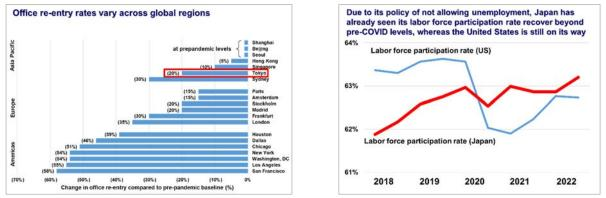
In 2020, in response to the COVID-19 pandemic, companies reduced office attendance to ensure the safety of their employees and cut costs by reducing office space, resulting in a vacancy rate increase to 6% within six months.

On the other hand, many companies decided not to reduce their floor space so that they can maintain social distancing in seating arrangements. There were also growing concerns that a lack of communication due to teleworking could lead to stagnation in growth. This led to an increase in cases where companies re-lease the space that had been given up, or repurpose idle office spaces into communication spaces. As a result, the supply-demand balance improved in a short period of time.

(2) Contrasts between the U.S. and Japan in the trend of returning to the office after the pandemic When comparing the return to office rates internationally against pre-COVID levels, New York is at about 40%, while Tokyo is at about 80%, showing a significant difference. This is considered to be influenced by differences in working environments.

The difference is also clear when looking at the trends in labor force participation rates. In the United States, the initial response to the pandemic involved laying off employees, with policies primarily focused on providing unemployment benefits to those who became unemployed. In contrast, Japan adopted policies aimed at maintaining employment by providing subsidies to companies to protect their employees' jobs. This approach is believed to have contributed to the quicker rebound in the rate of returning to the office.

Currently, as companies aim to return to a growth trajectory, they are moving to secure talented individuals by increasing recruitment. In addition, there is a trend towards creating attractive office environments that employees want to work in by adding more communal spaces such as lounges. This has led to a rising demand for relocation and consolidation of offices and for increasing floor space, and the market conditions in Tokyo are on a recovery trend.



Source: Compiled by Sumitomo Realty, based on JLL "Global Research May 2023, The Future of the Central Business District, Creating dynamic urban centers" (Left) OECD "Labor force participation rate" (Right)



(Appendix)

Business Report

(April 1, 2023 - March 31, 2024)

- I. Overview of the Corporate Group
- 1. Business Progress and Results, and Issues to be Addressed
- (1) Overview of consolidated results

Record-high ordinary profit for the third consecutive year, and record-high profit for the eleventh consecutive year

The financial results for the consolidated fiscal year under review are as shown in the table below. Revenue from operations, operating income, ordinary profit and profit attributable to owners of parent all increased from the previous year. All of operating income, ordinary profit and profit achieved record highs (operating income for the second consecutive year, ordinary profit for the third consecutive year, and profit attributable to owners of parent for the eleventh consecutive year).

Office building leasing and condominium sales lead overall performance with increased revenue and profit

Looking at each segment, the leasing business, which mainly focuses on office buildings in Tokyo, where market conditions are clearly showing recovery and improvement trends, and the sales business, which saw an increase in the number of condominium units delivered, both achieved record-high profits and led overall performance.

Non-operating loss recorded \$1.5 billion (an improvement of \$3.0 billion year-on-year) due to an increase in interest income and dividend income. Extraordinary income recorded \$12.8 billion, including a gain on sale of investment securities, offset extraordinary loss of \$12.7 billion, including an impairment loss and a loss on disposal of property and equipment, resulting in a gain of \$0.1 billion (up \$6.4 billion year-on-year). As a result, revenue from operations for the fiscal year under review was \$967.7 billion (up 3.0% year-on-year), operating income was \$254.7 billion (up 5.6% year-on-year), ordinary profit was \$253.1 billion (up 7.0% year-

operating meetine was 1254.7 official (up 5.6)	year on year), ordinary pront was 1255.1 billion (up
on-year) and profit attributable to owners of	parent was ¥177.2 billion (up 9.4% year-on-year).

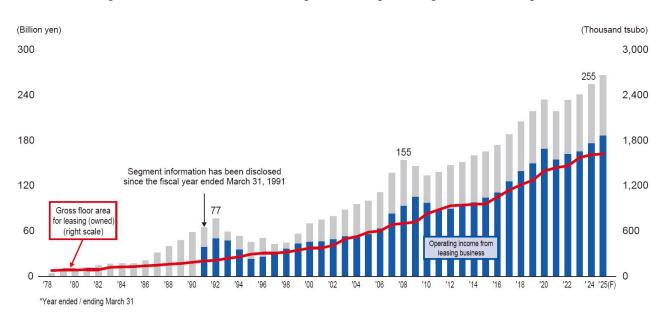
	Fiscal 2023 (Apr. 1, 2023 – Mar. 31, 2024)		YoY change	
Revenue from operations	¥	967.7 billion	+¥	27.8 billion
Operating income	¥	254.7 billion	+¥	13.4 billion
Ordinary profit	¥	253.1 billion	+¥	16.5 billion
Profit attributable to owners of parent	¥	177.2 billion	+¥	15.2 billion

Business results by segment are as follows.			Ratio of operating income		
Revenue from operations	Fiscal 2023	YoY change	Brokerage		
Leasing	¥ 444.4 billion	+¥ 19.0 billion	Construction 7% (Remodeling/7% custom homes)		
Sales	¥ 241.2 billion	+¥ 19.1 billion			
Construction	¥ 205.1 billion	(¥ 8.5 billion)	Sales 22%		
Brokerage	¥ 72.3 billion	(¥ 2.8 billion)	(Condominium sales)		
Operating income	Fiscal 2023	YoY change	(Office buildings, etc.)		
Leasing	¥ 176.6 billion	+¥ 10.9 billion			
Sales	¥ 60.2 billion	+¥ 6.3 billion			
Construction	¥ 20.8 billion	(¥ 0.6 billion)	Note: Percentage is calculated from figures before elimination and/or corporate		
Brokerage	¥ 18.7 billion	(¥ 1.3 billion)	for the fiscal year ended March 31, 2024.		

Business results by segment are as follows.

Consolidated operating income and gross floor area for leasing (owned)

The office building business has shown "sustainable growth" alongside the growth in owned gross floor area



(2) Outlook for next fiscal year

Forecasts for the next consolidated fiscal year are as shown below. We intend to achieve increased revenue and profit mainly through office building leasing, and record-high ordinary profit for the fourth consecutive year and record-high profit attributable to owners of parent for the twelfth consecutive year.

	Fiscal 2024 Forecast (Apr. 1, 2024 – Mar. 31, 2025)	YoY change
Revenue from operations	¥ 1,000.0 billion	+¥ 32.3 billion
Operating income	¥ 267.0 billion	+¥ 12.3 billion
Ordinary profit	¥ 265.0 billion	+¥ 11.9 billion
Profit attributable to owners of parent	¥ 190.0 billion	+¥ 12.8 billion

(Outlook by segment)

Revenue from operations	Fiscal 2024 Forecast	YoY change
Leasing	¥ 465.0 billion	+¥ 20.6 billion
Sales	¥ 240.0 billion	(¥ 1.2 billion)
Construction	¥ 215.0 billion	+¥ 9.9 billion
Brokerage	¥ 75.0 billion	+¥ 2.7 billion
Operating income	Fiscal 2024 Forecast	YoY change
Leasing	¥ 187.0 billion	+¥ 10.4 billion
Sales	¥ 55.0 billion	(¥ 5.2 billion)
Construction	¥ 23.0 billion	+¥ 2.2 billion
Brokerage	¥ 22.0 billion	+¥ 3.3 billion

(3) Progress of the Ninth Management Plan

The Company has been operating under the "Ninth Management Plan" since April 2022. In the fiscal year under review, the second year of the plan, ordinary profit achieved a record high for the third consecutive year, while profit attributable to owners of parent achieved a record high for the eleventh consecutive year, as described in the above "(1) Overview of consolidated results."

As a result, the three-year cumulative results including the forecast for the next fiscal year are as shown in the table below. All of revenue from operations, operating income, ordinary profit, and profit are expected to exceed the results for the eighth plan, and ordinary profit and profit are expected to exceed the targets for the ninth plan. We aim to steadily achieve the forecasts for the next fiscal year and reach new record-highs for both revenue and profit in the Management Plan performance.

1		1					(Billion yen)
	8th Plan Results (Apr. 1, 2019 – Mar. 31, 2022)	Previous Fiscal Year (Apr. 1, 2022 – Mar. 31, 2023)	Fiscal Year under Review (Apr. 1, 2023 – Mar. 31, 2024)	Fiscal 2024 Forecast (Apr. 1, 2024 – Mar. 31, 2025)	9th Plan Forecast (3 years cumulative)	Vs. 8th Results	9th Plan Target* (Apr. 1, 2022 – Mar. 31. 2025)
Revenue from operations	2,870.4	939.9	967.7	1,000.0	2,907.6	+37.2	3,000.0
Operating income	687.5	241.3	254.7	267.0	762.9	+75.5	770.0
Ordinary profit	655.6	236.7	253.1	265.0	754.8	+99.2	750.0
Profit	432.8	161.9	177.2	190.0	529.1	+96.3	500.0

*Announced on May 12, 2022

For details on the Ninth Management Plan, please visit our website. https://english.sumitomo-rd.co.jp/ir/management_plan

(4) Overview of each segment for the fiscal year under review

Leasing

	Revenue from operations		Operatin	g income
Fiscal 2023 (YoY change)	¥444.4 billion	+¥ 19.0 billion	¥176.6 billion	+¥ 10.9 billion
Fiscal 2024 forecasts (YoY change)	¥465.0 billion	+¥ 20.6 billion	¥187.0 billion	+¥ 10.4 billion

Achieved record-high profit with increased revenue and profit

In the consolidated fiscal year under review, although depreciation increased significantly due to the completion of new large buildings such as Sumitomo Fudosan Tokyo Mita Garden Tower and Sumitomo Fudosan Shinjuku First Tower in the previous fiscal year, the recovery in profit from existing buildings as well as recovery in commercial facility business such as hotels and event halls contributed to performance. As a result, revenue and profit increased, and both revenue and operating income reached new record highs.

Continued improvement in supply and demand, progress in tenant-seeking for new buildings

The vacancy rate at the end of the fiscal year under review was 6.9%, including the full-year-operating buildings completed in the previous fiscal year, such as Sumitomo Fudosan Tokyo Mita Garden Tower. However, there is strong ongoing demand from companies oriented to user-friendly office environments and those looking to enhance recruiting for business expansion, the tendency of the contracted area to exceed the canceled area continues, and the vacancy rate is expected to follow an improving trend. Additionally, Sumitomo Fudosan Nakano Ekimae Building and Sumitomo Fudosan Akihabara Higashi Building, which were completed in the fourth quarter of the fiscal year under review, are both fully occupied, and tenant-seeking activities for new buildings are also making smooth progress.

Vacancy rate in existing buildings	
End of Fiscal 2022	End of Fiscal 2023
(March 31, 2023)	(March 31, 2024)
6.0%	6.9%

Sales				
	Revenue fro	m operations	Operatin	g income
Fiscal 2023 (YoY change)	¥241.2 billion	+¥ 19.1 billion	¥60.2 billion	+¥ 6.3 billion
Fiscal 2024 forecasts (YoY change)	¥240.0 billion	(¥ 1.2 billion)	¥55.0 billion	(¥ 5.2 billion)

Achieved record-high profit with increased revenue and profit

In the consolidated fiscal year under review, a total of 3,524 condominium units, detached houses, and land lots were delivered (up 563 units year-on-year), including properties of which we started delivery such as City Tower Shinjuku, City House Musashino, and Baycity Towers Kobe WEST. Due to an increase in the number of units delivered and an improvement in profit margins, both revenue and profit increased, and operating income achieved a new record high.

Steady progress in condominium contracting, with 90% of units to be delivered in the next fiscal year already sold

Although the number of condominium units sold for the consolidated fiscal year under review decreased from the previous fiscal year to 3,281 units (down 421 units year-on-year), there has been a steady progress in condominium contracting with approximately 90% of the 3,500 units planned to be delivered in the next fiscal year already sold at the beginning of the fiscal year (approximately 90% in the previous year).

	Fiscal 2023	Ţ	YoY change
Number of condominium units sold	3,281 units	(421 units)
Number of units delivered	3,524 units	+	563 units
Condominiums/detached houses	3,475 units	+	589 units
Land lots	49 units	(26 units)
Revenue from operations	¥ 241.2 billion	+¥	19.1 billion
Condominiums/detached houses	¥ 227.7 billion	+¥	27.3 billion
Land lots/others	¥ 13.5 billion	(¥	8.1 billion)

Construction **Revenue from operations Operating income** Fiscal 2023 (YoY change) ¥205.1 billion (¥ 8.5 billion) ¥20.8 billion (¥ 0.6 billion) Fiscal 2024 forecasts (YoY change) ¥215.0 billion 9.9 billion ¥23.0 billion 2.2 billion +¥ +¥

Decreased revenue and profit despite improved profit margin

In the consolidated fiscal year under review, the number of units contracted was 6,947 units in the Shinchiku Sokkurisan remodeling business (down 849 units year-on-year) and 2,222 units in the custom home construction business (up 151 units year-on-year). Regarding the business results of this segment, although sales price increases were being broadly accepted and profit margins improved due to cost controls, both revenue and profit decreased as a result of a decrease in the number of units delivered in both businesses. During the fiscal year under review, the proportion of orders received for high thermal insulation plan for Shinchiku Sokkurisan remodeling reached 60%, and we launched a new product that achieves the highest thermal insulation performance grade of 7 for custom homes. We are striving to increase orders, focusing our efforts on products that feature high environmental performance in both businesses.

	Fiscal 2023		YoY change		
Number of units contracted	9,169 units	(698 units)		
Shinchiku Sokkurisan remodeling	6,947 units	(849 units)		
Custom Homes	2,222 units	+	151 units		
Number of units delivered	9,479 units	(1,179 units)		
Shinchiku Sokkurisan remodeling	7,204 units	(932 units)		
Custom Homes	2,275 units	(247 units)		
Revenue from operations	¥ 194.6 billion	(¥	8.1 billion)		
Shinchiku Sokkurisan remodeling	¥ 106.5 billion	(¥	4.2 billion)		
Custom Homes	¥ 88.1 billion	(¥	3.9 billion)		

Brokerage				
	Revenue fro	m operations	Operatin	g income
Fiscal 2023 (YoY change)	¥72.3 billion	(¥ 2.8 billion)	¥18.7 billion	(¥ 1.3 billion)
Fiscal 2024 forecasts (YoY change)	¥75.0 billion	+¥ 2.7 billion	¥22.0 billion	+¥ 3.3 billion

Signs of recovery despite decreased revenue and profit

In the consolidated fiscal year under review, in the mainstay brokerage business primarily for existing condominiums, the number of transactions decreased to 31,502 (down 3,404 year-on-year), resulting in a decrease in both revenue and profit. During the fiscal year under review, we discontinued sending out direct mail using registered information from the perspective of protecting personal information, and as a result, the number of transactions was on the decline. However, signs of recovery are starting to appear, due to efficiency improvement through consolidation of sales offices and strengthening web advertising resulting in an increase in the number of inquiries in the fourth quarter, as well as brokerage revenue turning positive on a contract basis compared to the previous year.

	Fiscal 2023	YoY change		
Number of transactions	31,502	(3,404)		
Transaction value	¥ 1,392.9 billion	(¥ 3.3 billion)		
Average price per transaction	¥ 44.2 million	+¥ 4.2 million		

(5) Promotion of ESG and contributions to SDGs

The Company has been practicing sustainable management inheriting the business philosophy of Sumitomo Group with a history of over 430 years, and aims to maximize its corporate value while contributing to solving social issues through business activities. Our major ESG-related initiatives for the fiscal year under review are listed below.

Major initiative	s in Fiscal 2023 (fiscal year ended March 31, 2024)			
	E: Environmenta	al S	S: Social	G: Governance
May 2023	Growth Toranomon, an incubation office designed to			
	strengthen the startup ecosystem, achieved full		S	5
	occupancy and floor space extension has been decided			
June	Shinchiku Sokkurisan joint research with The			
	University of Tokyo and Musashino University verified			
	the adoption of ZEH (Net Zero Energy House) and	Е	5	5
	achievement of life cycle carbon neutrality through			
	renovations			
	Increased the number of outside directors (increased to			G
	three, including one female outside director)			U
July	Started an experimental project with Suntory Holdings			
	Group for PET bottle horizontal recycling to examine	Б	c	1
	the consumer behavioral changes using an original	E	S)
	recycling box			
August	Conducted joint drill for accommodating stranded			
-	commuters at Sumitomo Fudosan Tokyo Mita Garden			1
	Tower in a public-private partnership with Minato		S	6
	Ward			
September	Conducted a visiting lecture on SDGs, "Building a			
-	Disaster-Resilient Urban Development" at Hachinari		S	5
	Elementary School (Suginami Ward, Tokyo)			
October	Received "Award of Excellence" in CTBUH Awards			
	2023 / Structure Category for Umeda Garden, a super	Е	S	5
	high-rise mixed-use tower			
	Received certification from the Ministry of the			
	Environment, recognizing Sumitomo Realty Forest	Е		
	(Susono, Shizuoka) as a "Nature Coexistence Sites"			
November	Received special award from Minato Ward as part of			
	the "Minato Model Carbon Dioxide Fixation			
	Certification System" for installing furniture made	Е		
	from domestic timber in a shared lounge of Sumitomo			
	Fudosan Tokyo Mita Garden Tower			
December	Selected as a constituent of MSCI Japan Empowering			
	Women (WIN) Select Index		S	G G
January 2024	Received the 2023 Nikkei Excellent Products and			
•	Services Award for our Shinchiku Sokkurisan	Е	S	5
	remodeling's high thermal insulation plan			
	Launched "Grade 7 Insulation House" -the highest			
	thermal insulation grade house- that offers custom	Е		
	homes with high-grade insulation and excellent design			
March	Recognized as a 2024 Certified Health & Productivity			
	Management Outstanding Organization under the large		5	5
	enterprise category			

Major initiatives in Fiscal 2023 (fiscal year ended March 31, 2024)

Established a supply chain for aluminum can horizontal recycling consisting of three industry-leading companies: UACJ Corporation, Toyo Seikan Group Holdings, Ltd., and Sumitomo Realty & Development Co., Ltd.	Е		
Promoted to "Prime Status" in ISS ESG corporate rating	Е	S	G

These initiatives also contribute to the achievement of UN's Sustainable Development Goals (SDGs).

Growth Toranomon, an incubation office achieved full occupancy (S)

Growth Toranomon, an incubation office opened as a part of our growth support business for startup companies, has been well received as a facility that provides opportunities to network with other startup companies, venture capitalists, and large corporations. As it is reached full occupancy for its population, we have decided to expand the floor space.

We operate a series of "Growth" offices at a total of 14 locations, including 12 in Tokyo, and 1 each in Osaka and Kyoto.

Launched "Grade 7 Insulation House" -the highest thermal insulation grade house-, custom homes with insulation and design (E)

In the Custom Homes business, we have developed house with the highest thermal insulation grade, suitable for a wide range of areas including cold regions, and launched the "Grade 7 Insulation House" which uses our proprietary construction method to provide both high thermal insulation with excellent design as a custom home that does not compromise living comfort.

We will contribute to decarbonization by promoting the dissemination of high-performance housing with greatly improved energy-saving performance.

Shinchiku Sokkurisan joint research verifying the adoption of ZEH through renovations for existing detached houses (E, S)

In joint research with The University of Tokyo and Musashino University, we confirmed that through renovation, the adoption of ZEH (Net Zero Energy House) and life cycle carbon neutrality were achievable without the need for special construction work, and that life cycle carbon neutrality could be achieved more rapidly than through new construction.

Received the Nikkei Excellent Products and Services Award for our Shinchiku Sokkurisan remodeling's high thermal insulation plan (E, S)

The "high thermal insulation plan," which improves energy-saving performance to such that is comparable to newly built houses, received an award from the Nikkei Inc., under a scheme that recognizes particularly outstanding new products and services.

As there are approximately 40 million existing houses that have low energy-saving performance in Japan, we will contribute to the promotion of decarbonization through provision of high thermal insulation plan.

Sumitomo Realty Forest, a company-owned forest, certified as "Nature Coexistence Sites" by the Ministry of the Environment (E)

Sumitomo Realty Forest, a forest owned and managed by the Company in Susono City, Shizuoka Prefecture, was certified by the Ministry of the Environment as an area where efforts are being made to conserve biodiversity through private initiatives and other efforts.

2. Status of Capital Investments

In the fiscal year under review, the Company made capital investments totaling ¥196.7 billion, primarily in the development of new office buildings.

3. Status of Financing

In the fiscal year under review, the Company conducted corporate bond issuances, as shown below, and obtained necessary funds through borrowings from financial institutions, etc. and commercial papers.

Issuing company	Details of issuance	Date of issue	Maturity	Total amount issued
Sumitomo Realty &	112th Series of Domestic Unsecured		Fiscal year	
Development Co.,	Corporate Bonds	May 9, 2023	ending March	¥40.0 billion
Ltd.	(Green Bonds)		31, 2029	
Sumitomo Realty &	113th Series of Domestic Unsecured		Fiscal year	
Development Co.,	Corporate Bonds	June 8, 2023	ending March	¥10.0 billion
Ltd.	(Green Bonds)		31, 2031	
Sumitomo Realty &	114th Series of Domestic Unsecured		Fiscal year	
Development Co.,	Corporate Bonds	June 8, 2023	ending March	¥20.0 billion
Ltd.	(Green Bonds)		31, 2034	
Sumitomo Realty &	115th Series of Domestic Unsecured		Fiscal year	
Development Co.,	Corporate Bonds	December 21, 2023	ending March	¥30.0 billion
Ltd.	(Green Bonds)		31, 2029	
Sumitomo Realty &	116th Series of Domestic Unsecured		Fiscal year	
Development Co.,	Corporate Bonds	February 6, 2024	ending March	¥10.0 billion
Ltd.	(Green Bonds)		31, 2034	

4. Principal Business (as of March 31, 2024)

Business	Description of main businesses
Lessing	Leasing / management of office buildings, rental apartments, etc.
Leasing	Operation / management of hotels, event halls, retail facilities, etc.
Sales	Sales of condominium units, detached houses, etc.
Construction	Construction / remodeling of detached houses, condominiums, etc.
Brokerage	Brokerage of real estate sales, sales agent of residential properties
Other	Fitness clubs, restaurants, etc.

Name	Capital (million yen)	Percentage of voting rights	Description of main businesses
Sumitomo Real Estate Sales Co., Ltd.	2,970	100.0%	Brokerage of real estate sales and leasing; and sales agent of residential properties, etc.
Sumitomo Fudosan Tatemono Service Co., Ltd.	300	100.0%	Management service of condominiums, etc.
Sumitomo Fudosan Syscon Co., Ltd.	70	100.0%	Interior designing and sales, display suite construction
Sumitomo Fudosan Villa Fontaine Co., Ltd.	50	100.0%	Operation of business hotels and resort hotels
Sumitomo Fudosan Bellesalle Co., Ltd.	50	100.0%	Leasing of event halls, conference rooms, etc.
Sumitomo Fudosan Retail Management Co., Ltd.	50	100.0%	Operation of retail facilities
Sumitomo Fudosan Esforta Co., Ltd.	50	100.0%	Operation of fitness clubs

5. Status of Major Subsidiaries (as of March 31, 2024)

6. Status of Employees (as of March 31, 2024)

Number of Consolidated Employees	Change from the End of Previous Fiscal Year
12,898	(59)

Note: The number of employees of the Company is 5,793 (up 36 from the end of the previous fiscal year).

II. Matters regarding Shares of the Company (as of March 31, 2024)

1. Number of Shares

Total number of authorized shares:	1,900,000,000
Total number of issued shares:	473,938,137 (excluding 2,147,841 treasury shares)

2. Number of Shareholders

15,026 (of which 12,965 holding share unit)

3. Major Shareholders

Name	Number of shares held (Thousands of shares)	Percentage of shares held (%)
The Master Trust Bank of Japan, Ltd. (Trust account)	61,237	12.92
Custody Bank of Japan, Ltd. (Trust account)	23,304	4.92
Custody Bank of Japan, Ltd. (Trust account 4)	10,944	2.31
Sumitomo Mitsui Banking Corporation	10,000	2.11
Taisei Corporation	9,550	2.02
Daikin Industries, Ltd.	8,367	1.77
SSBTC CLIENT OMNIBUS ACCOUNT	8,188	1.73
Obayashi Corporation	8,090	1.71
Shimizu Corporation	7,500	1.58
Maeda Corporation	7,244	1.53

Notes: 1. Numbers of shares have been rounded down to the nearest thousand shares.

2. Percentage of shares held has been calculated by excluding treasury stock.

III. Officers

1. Names and Other Details of Directors and Corporate Auditors (as of March 31, 2024)

Name	Position	Responsibilities and significant concurrent positions
Kenichi Onodera	Director - Chairman of the Board	
Kojun Nishima	Representative Director - President	Head of Office Leasing Business Division
Masato Kobayashi	Representative Director - Deputy President	Head of Condominium Sales Business Division
Yoshiyuki Odai	Representative Director - Deputy President	Head of Corporate Planning Division
Hiroshi Kato	Director - Senior Managing Executive Officer	In charge of Housing Business
Hisatoshi Katayama	Director - Senior Managing Executive Officer	Head of Commercial Property Development Division
Yozo Izuhara	Director	
Nobumasa Kemori	Director	Outside Director of JFE Holdings, Inc.
Chiyono Terada	Director	President and CEO of Art Group Holdings Chairperson Emeritus of Art Moving Company Co., Ltd.
Yoshifumi Nakamura	Full-time Corporate Auditor	
Toshikazu Tanaka	Full-time Corporate Auditor	
Takashi Sakai	Corporate Auditor	
Naoko Hasegawa	Corporate Auditor	Corporate Vice President of The Prudential Life Insurance Company, Ltd.

Notes: 1. Messrs. Yozo Izuhara and Nobumasa Kemori and Ms. Chiyono Terada are Outside Directors as provided for in the Companies Act.

2. Mr. Takashi Sakai and Ms. Naoko Hasegawa are Outside Corporate Auditors as provided for in the Companies Act.

3. There are no special conflict of interest between the Company and any of the companies at which the Outside Directors and Corporate Auditors hold significant concurrent positions.

4. The Company has registered Messrs. Yozo Izuhara and Nobumasa Kemori, Ms. Chiyono Terada, Mr. Takashi Sakai, and Ms. Naoko Hasegawa as independent officers with Tokyo Stock Exchange, Inc.

- 5. Mr. Ryuzo Amemiya has been elected as a Senior Managing Executive Officer, Messrs. Ichiro Wada, Hiroyuki Hashizume, Makoto Nakano, Kenichi Kawai, Tokiyuki Okada, and Takeo Kojima have been elected as Managing Executive Officers, and Messrs. Dai Miyamoto, Takeshi Endo, Takuto Fujinuma, Kenji Tsumura, Toshiyuki Masui, Takayuki Miyagawa, Ms. Mari Miyoshi, and Mr. Tetsuya Mogi have been elected as Executive Officers.
- 6. The Company has concluded a director and officer liability insurance policy with all Directors and Corporate Auditors as the insured, as provided for in Article 430-3, paragraph 1 of the Companies Act. Excluding cases that fall under the grounds for exemption set forth in the insurance agreement, this agreement covers any damages, etc., for which Directors and Corporate Auditors are liable in relation to the execution of their duties, as well as those that arise as a result of claims related to the pursuit of such liability, and the Company bears the full amount of any insurance premiums associated with this insurance agreement.
- As of the conclusion of the 90th Ordinary General Meeting of Shareholders held on June 29, 2023, Ms. Chiyono Terada resigned as Corporate Auditor and newly assumed the office as Director at the same Ordinary General Meeting of Shareholders.

8. Changes in director responsibilities after the end of the fiscal year under review are as follows.

Name		Before change	After change	Date of change
Masato Kobayashi		d of Condominium Business Division	In charge of condominium sales and brokerage business	April 1, 2024

2. Officers' Compensation, etc.

(1) Resolutions of the General Meeting of Shareholders concerning officers' compensation, etc.

At the Ordinary General Meeting of Shareholders held on June 29, 2004, a resolution was passed to set the total annual compensation for directors at just 1% of consolidated ordinary profit for the previous consolidated fiscal year. The number of directors as of the conclusion of that General Meeting of Shareholders was 12.

On April 1, 2020, the Company introduced an executive officer system, which enables the appointment of officers comparable to directors necessary for business expansion, with the aim of the further broadening the scope of business and enhancing employee morale. Accordingly, with the agreement of all directors, the compensation of executive officers is also to be paid from the aforementioned total amount of compensation for directors (hereinafter, directors and executive officers are collectively referred to as "directors, etc.").

The monetary compensation for corporate auditors is determined to be within ± 6.5 million per month, in accordance with the resolution made at the Ordinary General Meeting of Shareholders held on June 29, 1999. The number of corporate auditors as of the conclusion of that General Meeting of Shareholders was five.

(2) Policies related to the determination of the content of compensation, etc., for individual directors, etc., and authorization for the determination thereof

The policy for the determination of the content of compensation, etc. for individual directors, etc. (hereinafter referred to as the "determination policy") is established by resolution of the Board of Directors. Under the determination policy, compensation for each director, etc., consists only of fixed compensation, and the specific content (payment amount, timing of payment, payment method, etc.) of the compensation for individual directors is determined by agreement between the Chairman of the Board and Representative Directors, based on a resolution of authorization by the Board of Directors. When making this agreement, each director's duties and level of contribution to performance are considered.

Whereas the total annual amount of directors' compensation is set at 1% of ordinary profit for the previous consolidated fiscal year, the full amount is not paid to the individual directors, etc., in the current fiscal year, and part of directors' compensation is retained without fixing the amount per director, etc., for future use as retirement benefits for directors, etc., and supplementation of declines in the compensation of directors, etc., due to downturns in business performance, etc.

With regard to compensation for directors, etc., in the fiscal year under review, based on authority resolved by the Board of Directors at a meeting held on June 29, 2023, the specific content (payment amount, timing of payment, payment method, etc.) of the compensation for individual directors was determined by agreement between Mr. Kenichi Onodera (Director - Chairman / Chairman of the Board), Mr. Kojun Nishima (Representative Director and President / Head of Office Leasing Business Division), Mr. Masato Kobayashi (Representative Director and Deputy President / Head of Condominium Sales Business Division), and Mr. Yoshiyuki Odai (Representative Director and Deputy President / Head of Corporate Planning Division).

These four directors are, respectively, the Chairman of the Board, Representative Director and President, Representative Director and Deputy President in charge of the business division, and Representative Director and Deputy President in charge of the management division, and as these persons received this authorization based on the judgment that they would be able to comprehensively examine and appropriately assess the duties and contributions to performance of each director by bringing in their respective viewpoints, the Board of Directors has judged that the content of the compensation of individual directors, etc., for the fiscal year under review is in line with the determination policy.

(3) Total amount and other details of compensation, etc., for officers, etc.

Of officer compensation, etc., in the fiscal year under review, amount paid for each position in the fiscal year under review

	Amount paid	Amoun	nount paid per type (million yen)		Number of eligible
Position	(million yen)	Basic compensation	Performance-based compensation, etc.	Non-monetary compensation, etc.	officers (persons)
Directors (of which, Executive Officers ^(Note 2)) (of which, Outside Directors)	1,461 ^(Note 1) (633) (66)	1,461 (633) (66)	_	_	23 (14) (3)
Corporate Auditors (of which, Outside Corporate Auditors)	55 (21)	55 (21)	_	_	6 (4)
Total (of which, Outside Officers)	1,516 (87)	1,516 (87)	_	_	28 (6)

Notes: 1. Whereas the total annual amount of directors' compensation for the fiscal year under review is fixed at ¥2,337 million, the full amount has not been paid to the individual directors, etc., in the fiscal year under review, and ¥876 million, the difference with the amount paid as stated above, has been retained without being paid, to prepare for use as retirement benefits for directors, etc., and supplementation of declines in the compensation of directors, etc., due to future downturns in business performance, etc.

2. The amount paid to directors, etc., and the number of directors, etc., includes 14 executive officers who do not serve concurrently as directors.

3. The total amount of compensation, etc., for corporate auditors is the amount paid as stated above.

4. The total number of eligible officers is counted regarding the person who was appointed as an outside director from an outside corporate auditor during the fiscal year under review as one person.

3. Matters regarding Outside Officers

(1) The status of main activities in the fiscal year under review

Position	Name	Main activities	Meeting attendance
		Mr. Izuhara, as Outside Director, expressed his opinions necessary for the deliberation of agenda, etc. as appropriate, in meetings of the Board of Directors. He also provided advice from an independent standpoint in	Board of Directors
Director	Yozo Izuhara	terms of the supervision of the Group's management and the medium- to long-term improvement of its corporate value through such forums as briefings for outside directors and meetings of the Committee of Outside Directors and Auditors.	meetings 7/7 (100%)
Director	Nobumasa Kemori	Mr. Kemori, as Outside Director, expressed his opinions necessary for the deliberation of agenda, etc. as appropriate, in meetings of the Board of Directors. He also provided advice from an independent standpoint in terms of the supervision of the Group's management and the medium- to long-term improvement of its corporate value through such forums as briefings for outside directors and meetings of the Committee of Outside Directors and Auditors.	Board of Directors meetings 7/7 (100%)
Corporate Auditor, Director (Note	Chiyono Terada	Ms. Terada, as Outside Corporate Auditor, expressed her opinions necessary for the deliberation of agenda, etc. as appropriate, in meetings of the Board of Directors and meetings of the Board of Corporate Auditors. She also provided advice from an independent standpoint in terms of the supervision of the Group's management and the medium- to long-term improvement of its corporate value through such forums as meetings of the Committee of Outside Directors and Auditors. Also, as Outside Director, she expressed her opinions necessary for the deliberation of agenda, etc. as appropriate, in meetings of the Board of Directors. She also provided advice from an independent standpoint in terms of the supervision of the Group's management and the medium- to long-term improvement of its corporate value through such forums as briefings for outside directors and meetings of the Committee of Outside Directors and Auditors.	Board of Directors meetings 6/7 (86%) Board of Corporate Auditors meetings 3/3 (100%)
Corporate Auditor	Takashi Sakai	Mr. Sakai, as Outside Corporate Auditor, expressed his opinions necessary for the deliberation of agenda, etc. as appropriate, in meetings of the Board of Directors and meetings of the Board of Corporate Auditors. He also provided advice from an independent standpoint in terms of the supervision of the Group's management and the medium- to long-term improvement of its corporate value through such forums as meetings of the Committee of Outside Directors and Auditors.	Board of Directors meetings 6/6 (100%) Board of Corporate Auditors meetings 10/10 (100%)

Position	Name	Main activities	Meeting attendance
Position Corporate Auditor	Name Naoko Hasegawa	Main activitiesMs. Hasegawa, as Outside Corporate Auditor, expressedher opinions necessary for the deliberation of agenda, etc.as appropriate, in meetings of the Board of Directors andmeetings of the Board of Corporate Auditors. She alsoprovided advice from an independent standpoint in termsof the supervision of the Group's management and themedium- to long-term improvement of its corporate value	Board of Directors meetings 6/6 (100%) Board of Corporate Auditors meetings
		through such forums as meetings of the Committee of	10/10 (100%)
		Outside Directors and Auditors.	

Note: As she resigned as Outside Corporate Auditor and assumed the office as Outside Director as of the conclusion of the 90th Ordinary General Meeting of Shareholders held on June 29, 2023, the status of activities as Outside Corporate Auditor is stated for the period before such date, and the status of activities as Outside Director is stated for the period on and after such date.

(2) Overview of limited liability agreement

The Company enters into agreements with all outside officers that limit their liability toward the Company. Under the agreements, their liabilities are limited to the minimum limit stipulated by laws and regulations.